E. C. 378.756 Ea771fo 1965

EAST CAROLINA FOOTBALL HANDBOOK
1965


Earl Aiken



# AST CAROLINA



Football
1 9 6 5



DR. LEO W. JENKINS President

"As in academics" . . . . He is striving for the same excellence in East Carolina's Intercollegiate Athletic Program.

# EAST CAROLINA Football Handlook, 1965

# EARL AIKEN, Editor

ACKNOWLEDGEMENTS: Photographs by Laughead Studios, Dallas Texas.

#### ON THE COVER-

Blocking Back, Norman Swindell (Standing) will captain the 1965 Pirates this fall. Tackle, Mitchell Cannon, (Kneeling) is alternate captain. Swindell's home is New Bern and Cannon is a native of Farmville.

# East Carolina College

Appreciates the excellent coverage given its athletic teams by the members of the press, radio and TV during the past year and extends to them a VERY SPECIAL INVITATION to attend any or all of the home games. Tickets and Press Box reservations may be secured by writing Earl Aiken, Director of Athletic Promotion, East Carolina College, Greenville, North Carolina.

OFFICE TELEPHONE—758-3426 EX. 316 or HOME—PLaza 2-7062, AREA CODE 919.

## PREVIEW — 1965

Coach Clarence Stasavich's fourth edition of the East Carolina Pirates could be a touchdown stronger than they were last year. Of course, there are a few "ifs" which provoke this statement. Finding a capable replacement for All-American tailback Bill Cline may be an easier task than was expected since George Richardson has proven his ability to fill in the starting position during the winter drills. Too, a new Sophomore star is in the making at the tailback spot in the person of Neal Hughes, who performed like a veteran during the Purple-Gold game this spring.

The defensive line should be as strong as it was last year but there is some doubt as to how well the Sophomores will perform in the defensive secondary. If these young Bucs do their job right from the start of the season it is possible that the Pirates could have another great year.

**SCHEDULE**—will be undoubtably the strongest in the history of the college with the addition of such opponents as the University of Louisville, Northeast Louisiana and strong George Washington. It is evident from reports received from SID's and coaches from the old teams on the card, that Furman, The Citadel, Richmond, Howard, West Chester, and Lenoir Rhyne will be as strong or stronger than they were in 1964.

**LETTERMEN**—Thirteen lost with seventeen returning. Such Pirate standouts as tailback, Bill Cline; tackles, Ted Day and Colon Quinn; Ends, Dave Bumgarner, Whitty Bass, and Johnny Anderson; and wingbacks, Jerry Tolley, Larry Rudisill and Dinky Mills will be sorely missed. It will be mid-season before our Sophomores develop enought game experience which will graduate them into capable replacements for these lettermen, who were lost through graduation.

Fullback, Bill Bailey, who returns after two years duty with Uncle Sam, will certainly take up a lot of the slack in the Pirate backfield. A tremendous kicker, Bailey averaged 39.2 yards during the 1963 season. He is also a fine ball carrier and a terror on defense.

LOSSES—included ends Johnny Anderson, Whitty Bass and Dave Bumgarner; Tailback Bill Cline; tackles Wallace Collins, Ted Day, James Leftwich, Rubie Lewis and Colon Quinn; guard Skipper Duke; and wingbacks Dinky Mills, Larry Rudisill and Jerry Tolley.

#### POSITION BY POSITION

Wingback—Robert Ellis is the only experienced man returning.

Tailbacks—George Richardson and Sophomore Neal Hughes will be the replacements for All-American, Bill Cline.

Fullback-Dave Alexander will have help here with the return of Bailey.

Blocking back—Captain, Norman Swindell, has his old job back and will have help from Ikey Bullard and two other Sophomores.

The Line—Tackles Mitchell Cannon, Leroy Cobb and Sammy Viverette centers Johnny Crew and Harold Glaettli, guards Corie McRae, Walter Bostic and Jay Andrews; ends John McPhaul, and Churchill Grimes and center Johnny Crew. All experienced lettermen.

Offense—Stasavich Single Wing with variations and a few new twists to keep opponents honest.

# 1965 SCHEDULE

e	Time	Opponent	Site
25	8:00 est	West Chester	Greenville, N. C.
2	2:00 est	Furmon	Greenville, S. C.
9	8:15 est	Richmond Univ.	Richmond, Va.
16	8:00 cst	Louisville Univ.	Louisville, Ky.
23	8:00 est	The Citadel	Greenville, N. C.
30	8:00 cst	Northeastern Louisiana	Monroe, La.
6	2:00 est	Lenoir Rhyne	Greenville, N. C.
13	2:00 est	George Washington	Greenville, N. C.
20	2:00 est	Howard	Birmingham, Ala.
	2 9 16 23 30 6 13	25 8:00 est 2 2:00 est 9 8:15 est 16 8:00 cst 23 8:00 est 30 8:00 cst 6 2:00 est 13 2:00 est	25 8:00 est West Chester 2 2:00 est Furman 9 8:15 est Richmond Univ. 16 8:00 cst Louisville Univ. 23 8:00 est The Citadel 30 8:00 cst Northeastern Louisiana 6 2:00 est Lenoir Rhyne 13 2:00 est George Washington

## 1964 RECORD

Scores	Date		Site	Attend
East Carolina 25, Catawba 0	Sept.	12	Greenville, N. C.	7,000
East Carolina 33, West Chester 7	Sept.	19	West Chester, Pa.	8,000
East Carolina 31, Howard 20	Sept.	26	Greenville, N. C.	13,000
East Carolina 21, Wofford 0	Oct.	10	Spartanburg, S. C.	6,000
East Carolina 33, Lenoir Rhyne 14	Oct.	17	Hickory, N. C.	7,000
East Carolina 20, Richmond 22	Oct.	24	Greenville, N. C.	13,000
East Carolina 19, The Citadel 10	Oct.	31	Charleston, S. C.	11,400
East Carolina 34, Furman 14	Nov.	7	Greenville, S. C.	5,000
East Carolina 49, Presbyterian 8	Nov.	14	Greenville, N. C.	14,322
East Carolina 14, U. Mass 13	Dec.	12	Orlando, Florida	7,500

# 1964 LETTERMEN

D	ETI	ID	MI	INI	~ /	771

FB-Alexander, Richardson, Bailey

G-Andrews, McRae, Bostic

BB-Bullard, Swindell

T-Cannon, Cobb, Viverette

E-McPhaul, Crane, Grimes

C-Crew, Glaettli

WB-Ellis

#### LOST (13)

E-Anderson, Bass, Bumgarner

TB-Cline

T-Collins, Day, Leftwich, Lewis, Quinn

G-Duke

WB-Mills, Rudisill, Tolley

# 1965 PRE-SEASON DEPTH CHART

#### **OFFENSE**

LE-McPhaul, Grimes, Ahernethy

LT-McRae, Prince, DeGrange

LG-Bostic, Andrews, Hutchins

C-Crew, Glaettli, Shuffler

RG-Moran, Cannon, Brown

RT-Schwarz, Cobb, Reagan

RE-Crane, Schnurr, Odom

BB-Swindell, Bullard, Testo

TB-Hughes, Richardson, Forbes

WB-Ellis, Hicks, Grant

FB-Alexander, Bailey

DEFENSE

LE-Schnurr, Crane

LT-Prince, DeGrange, McRae

LG-Andrews, Hutchins, Bostic

RG-Cannon, Brown, Moran

RT-Cobb, Reagan, Schwarz

RE-McPhaul, Grimes

MLB-Glaettli, Shuffler

RHB-Ellis, Hicks

CB-Bullard, Bailey, Testo

SAF-Patton, Hughes, Richardson

LHB-Alexander, Forbes

252619



# CLARENCE STASAVICH Head Football Coach and Athletic Director

Coach Clarence Stasavich was voted the highest honor in football this past January in Chicago, Illinois when he was named "College Coach of the Year" by the American Football Coaches Association. For the fourth time Stas was named Coach of the Year in District Three with other honors coming in 1963, 1959 and 1960. He was runner-up for the National Coach of the Year on the 1963 ballot. At Lenoir Rhyne in 1959 he was selected as the NAIA Coach of the Year by his collegues.

A native of Georgetown, Illinois—he was educated in the city schools of this small community. Being an outstanding high school football player he journeyed south to shop around for a college and ended up at Lenoir Rhyne in Hickory. He was a star football and basketball player for the Bears where he earned the reputation of being one of North Carolina's all time great athletes. He joined his Alma Mater's coaching staff in 1932 and for the next 30 years he compiled one of the greatest coaching records to be found anywhere in the United States.

Stasavich received his A.B. Degree from L. R. in '35 and his M.A. from U. N. C. in '47. His first coaching job was at Campbell College where he stayed for three years before being tagged by Pat Shores to return to his alma mater as assistant coach. He acted in this capacity for three years and then came the war. Stasavich enlisted in the Navy and rose to the rank of Lieutenant. He saw action in both theaters as the skipper of an LST.

In 1946 he was appointed head football coach at Lenoir Rhyne and during his fifteen years at the helm his teams registered a 120-36-7 record. The Bears were undefeated in 1952, 55, 56, 59 and 60 and went on to win the national Championship in '60. While with the Bears he coached 33 men who were all conference selections, 13 of them were also voted All-American recognition. His East Carolina Record is 23-6-0.

He is married to the former Helen Warlick of Hickory and they have three children—Rebecca, Mary Helen, and Walter.

His hobbies—fishing—(any kind).

He was appointed Athletic Director at East Carolina assuming duties July 1, 1963.

# DR. N. M. JORGENSEN (Director Department of Physical Education)

Dr. Jorgensen, who served as Athletic Director for 16 years was highly instrumental in building a strong foundation for the intercollegiate athletic program

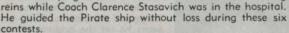


of East Carolina. He resigned this post July 1, 1963 in order to devote full time to the college's expanding Physical Education program. The college experienced the development of an intercollegiate program of top caliber during his tenure of office.

Dr. Jorgensen, a native of Rigby, Idaho, attended Utah State and received his M.A. from the University of Oregon. He earned his Ph.D. at the University of Iowa. He is married to the former Martha Green of Iowa and they have seven children: Larry, Lynn, Layne, Mark, Karen, Janice, and Eva.

## ODELL WELBORN - Line Coach

Coach Odell Welborn has been on the coaching staff of the Pirates since 1960. For six games of the '63 campaign Welborn took over the Pirate coaching





A native of Thomasville, N. C. Welborn graduated from Elon College in 1959—where he served as an assistant coach his junior and senior years. Welborn entered Elon in 1948 and played tackle for the Christians for two years—but in 1950 Uncle Sam interrupted his college career and he served four years in the USAF. During his tour of duty he played Service Football and was a head football coach with a USAF football team during 1953-54.

Odell received his Masters Degree from UNC in 1958 and was a coach at Greenville, N. C. High School from 1957-60.

He is married to the former Rachell Poole of Thomasville and they have two children: one daughter, Jane Bennet,  $3\frac{1}{2}$  years and one son, David, 6 months

His hobbies-hunting, Goose, Duck or Quail.

# **BOB GANTT** — Backfield Coach

Bob Gantt will begin his fourth season as a backfield coach for the Pirates this fall. He came to East Carolina from Albemarle High School where he served as Head Football Coach from 1959-61.



"Goo-Goo" as he is nicknamed, played his football at UNC under Coach Carl Snavely where he starred at wingback in the grey fox's famed single wing offense. He served in the Marine Corps from 1952-55 and returned to Carolina to complete work for his Masters in 1956-57. While as a graduate student he served as an assistant freshman coach to the Football Tar Babies.

From 1957 to 1959 he was assistant coach to Toby Webb at Albemarle.

He is married to the former Christine Williamson of Rock Ridge, N. C. They have three children, Lynn 7, Janet 5 and Bobby 3 years.

During the winter term Bob coaches the Buc wrestling team.

# HENRY VANSANT - Freshman Coach

Henry Vansant's "Baby Bucs" experienced a winning season last year as they posted a 3-2-0 record. From the ranks of the '64 frosh team will come several Sophomores who will be starters for the varsity this year.



Vansant is a native of Newport News, Virginia, and received the B.A. and M.A. Degrees from ECC in 1961. While in college he played center on the Pirate football squad—and was an outstanding defensive linebacker.

Henry served three years with the 82nd Airborne Division to complete his military obligations before entering college in 1957. After graduating he held the position of line coach at Hopewell, Virginia High School where his team compiled a 9-1 record.

He is married to the former Ragnhilde MacDonald of Fayetteville and they have two sons: Charles, 5 years and John 3 months.

# HAROLD BULLARD - End Coach

Harold Bullard begins his third year with the Pirates as Varsity End Coach.



A native of Rockingham, North Carolina—he played his football under Coach Stasavich at Lenoir Rhyne, where he gained All-State and All-American Honors. For three years he set the gridiron afire with his brilliant running at the fullback post for the Bears. During his career he became a football legend at the Lutheran College making three All-American Teams in 1957 (NAIA, Williamsons, and AP) and two All-State Squads the same year. (Greensboro Daily News and Charlotte Observer). He was 9th draft choice of the Baltimore Colts in 1959.

Prior to coming to East Carolina (where he received his M.A. in 1963), he was head football coach at Camden Military Academy, Camden, South Carolina from 1958-62.

He is married to the former Margie Virginia Miller of Salisbury, and they are parents of two children, Harold Jr. age 5 and Jill Harris age 1½ yrs.



#### 1964 COACHES OF THE YEAR

Ara Parseghian of Notre Dame, Frank Broyles of Arkansas and Clarence Stasavich of East Carolina were named coaches of the year for 1964 by the American Football Coaches Association. (Left to Right) — Gerald B. Zornow, Vice President Eastman Kodak Company; Parseghian, Broyles, and Stasavich.



# THE EAST CAROLINA FOOTBALL NETWORK

The play-by-play man for the Pirate's football network is Stan Sanders, Sports Director of WNCT Radio, Greenville, N. C. This will mark Stan's third year as the man behind the mike for the Pirate network.

Sherman Husted, WNCT Television personality, begins his second year as the color man.

Both Sanders and Husted are avid "Buc" fans and their descriptions of the Pirate games is very vivid since both of these men visit the East Carolina College campus regularly and are present for many of the varsity football practices.

WNCT Radio (AM and FM) are base originating stations. Many Eastern North Carolina Radio Stations are members of the Net and will broadcast the complete schedule.

# PRESS BOX — FICKLEN STADIUM

Desk space for 40 writers is available in the working press area of the Ficklen Stadium Press Box. Ultra-Modern in all respects, the facility is equipped with three radio booths and a Camera Deck for television or newspaper photographers. A telephone desk in the rear of the working press station contains four telephones and seven Western Union Circuits.

A refreshment bar, supervised by a Press Box Steward, continually dispenses a buffet during the Pirates' home games.

Two statisticians and two special secretaries will furnish mimeographed playby-play accounts and stats at the end of each quarter.

The Press Box is also equipped with a Special Public Address System which relays player identification and special information to the press.

Reservations for working press should be made at least one week in advance of the date of game by writing or telephoning Earl Aiken, Director of Athletic Promotion.

# EAST CAROLINA COLLEGE VARSITY FOOTBALL ROSTER

END			
END			

Name Abernethy, James Allen Badalamenti, Vincent Crane, Pete Grimes, Churchill Herring, Mike Medinger, Greg McPhaul, John Nottingham, Ellis Odom, Ruffin Patton, Dickie Schnurr, Paul Sykes, Vic	Ht. 6-2 5-11 6-0 6-0 6-2 6-1 6-2 6-3 6-0 6-1 6-0	Wt. 191 185 194 188 210 190 175 203 182 175 196 220	Age 19 19 20 20 19 19 21 19 21 19 21 21 21 20 20 20 20 20 20 20 20 20 20 20 20 20	Class Soph. Soph. Junior Junior Soph. Senior Soph. Junior Soph. Junior Soph. Junior	Hometown Hildebran, N. C. Nutley N. J. Fayetteville, N. C. Washington, N. C. Whiteville, N. C. Spencer, N. C. Raeford, N. C. Washington, D. C. Ahoskie, N. C. Burlington, N. C. Fayetteville, N. C. Arlington, Va.	
		TACKI	LES			
Carter, Dwight Clayton, L. B. Jr. Cobb, Leroy DeGrange, David Linker, Neel Martin, William Neil McRae, Corie Prince, William Henry Reagan, William D., Jr. Schwarz, John Richard Viverette, Sammy	5-8 6-1 5-10 6-3 5-9 5-9 5-11 5-9 6-2 6-0 5-10	197 217 198 194 185 198 202 204 213 193 210	19 19 19 19 21 19 21 19 19 18 20	Soph. Soph. Junior Soph. Senior Soph. Senior Soph. Soph. Soph. Junior	Newport News, Va. Angier, N. C. Greensboro, N. C. Wilmington, N. C. Mooresville, N. C. Washington, N. C. Thomasville, N. C. Exmore, Va. High Point, N. C. Asheboro, N. C. Enfield, N. C.	
		GUAR	DS			
Andrews, Jay Bostic, Walter E. Brown, Carl T. Cannon, Mitchell Hudson, Steve Hutchins, Paul McClenny, Dennis Moran, Kevin	6-0 5-11 6-0 6-1 5-11 5-10 6-2 6-0	221 198 204 220 195 219 200 223	21 20 22 21 19 19 19 18	Senior Junior Junior Senior Soph. Soph. Soph. Soph.	Louisville, Ky. Warsaw, N. C. Lexington, N. C. Farmville, N. C. Hickory, N. C. Gibsonia, Pa. Goldsboro, N. C. Manchester, N. H.	
		CENT	ERS			
Crew, Johnny Glaettli, Harold Glass, Milton Alfred Shuffler, Jimmy	6-1 6-0 6-1 5-11	192 197 179 181	19 20 19 20	Junior Junior Soph. Soph.	Marganton, N. C. Catlett, Va. Hopewell, Va. New Bern, N. C.	
TAILBACKS						
Foley, Jack, III Forbes, Charles Hughes, Neal Richardson, George	6-2 5-7 5-10 5-10	177 163 165 187	21 19 19 21	Junior Soph. Soph. Senior	Greenville, N. C. Robersonville, N. C. Asheboro, N. C. Chevy Chase, Md.	
		ULLBA				
Alexander, Dave Bailey, Bill Collins, James Herman Snyder, James	6-0 6-1 6-0 6-0	194 198 190 183	22 22 20 19	Senior Junior Soph. Soph.	Washington, D. C. Tarboro, N. C. Durham, N. C. Franklin, N. J.	

#### **BLOCKING BACKS**

Bullard,	Ikey	
Gravatt,	William	Nelson
Swindell,	Norman	
Testo, Jo	oseph	

5-9	178	21	Senior	Lu
6-1	188	18	Soph.	Bu
5-9	187	21	Senior	Ne
5-9	185	19	Soph.	W

163 19 Soph.

# umberton, N. C. urkeville, Va. ew Bern, N. C. inston Salem, N. C.

#### WINGBACKS

Ellis, Robert	
Grant, Thomas	John
Hicks, Todd	
Koehlar, Bob	

5-11	182	20	Junior
5-11	175	18	Soph.
5-10	177	19	Soph.
5-6	146	19	Sonh

Burlington,	N.	C.
St. Augustin	ne,	Fla.
Gastonia, N	I. C	
Kinston N	C	

#### SPECIALISTS

6-1

Faris, Robert K.



Falls Church, Va.



JOHN McPHAUL



CHURCHILL GRIMES



PETE CRANE

## ENDS

#### JOHN McPHAUL: Senior, 21, 175, 6-2, Raeford, N. C.

1964 was a great year for McPhaul. He is a capable pass receiver and is considered for his size one of the best flankers to ever don a Pirate uniform... Second year letterman . . . Nicknamed "Stix" by his teammates because he is known to be as tough as a pineknot.

#### CHURCHILL GRIMES: Junior, 20, 188, 6-0, Washington, N. C.

More than likely will be the number two offensive end behind McPhaul, Good pass receiver and an excellent blocker. Lettered last year.

#### PETE CRANE: Junior, 20, 194, 6-0, Fayetteville, N. C.

The Pirate end who caught the pass for two points which beat Massachusetts in the Tangerine Bowl last year. Big . . . Strong . . . Good receiver and fine defensive end . . . one year letterman.

#### JAMES ALLEN ABERNETHY: Sophomore, 19, 191, 6-2, Hildebran, N. C.

Short side end . . . Tremendous potential . . . Outstanding pass receiver with good speed and cat-like moves. Could see plenty of action this fall.

#### GREG MEDINGER: Sophomore, 19, 190, 6-1, Spencer, N. C.


Saw some action as a tailback for the Frosh. Moved to short side end in spring drills . . . Played an outstanding spring game at a denfensive end post.

#### MIKE HERRING: Sophomore, 19, 210, 6-2, Whiteville, N. C.

A top performer on 1964 Frosh Team. A hard driver and team man . .. Injured and unable to participate in spring drills . . . Could be a big help at end if injuries are completely healed.



CORIE McRAE



LEROY COBB



SAMMY VIVERETTE

RUFFIN ODOM: Junior, 21, 182, 6-0, Ahoskie, N. C.

Showed up great during past year and could start out to be a strong reserve for this fall at the Offensive end position.

DICKIE PATTON: Sophomore, 19, 175, 6-1, Burlington, N. C.

Plays short side end on offense and safety on defense. Will most probably start at defensive safety and is expected to do a good job . . . A real hitter who should see plenty of action for the Pirates during the next three years.

PAUL SCHNURR: Sophomore, 18, 196, 6-0, Fayetteville, N. C.

Will be a starting defensive end this fall. This boy is a real aggressor and competitor. Should create quite a problem for opposing backs.

ELLIS NOTTINGHAM: Sophomore, 20, 205, 6-3, Washington, D. C.

Junior College transfer who was ineligible this past season . . . Big and Strong, but inexperienced.

VIC SYKES: Junior, 20, 220, 6-0, Arlington, Va.

Forced to drop from freshman squad in 1962 due to an injury  $\dots$  A big strong boy with a lot of potential.

# **TACKLES**

CORIE McRAE: Senior, 21, 202, 5-11, Thomasville, N. C.

A two-year letterman and a highly talented guard. Still holds down the driver's seat at the offensive left tackle position. Can play both ways . . . Fine Blocker.

LEROY COBB: Junior, 19, 198, 5-10, Greensboro, N. C.

Was a terror during Purple-Gold game this spring and by virtue of his performance it is most likely that he will get the starting nod at the defensive right tackle post . . . A real bull on defense . . . One-year letterman.

DAVID DeGRANGE: Sophomore, 19, 194, Wilmington, Delaware

Was redshirted last year and during winter drills this Pirate showed strong potential as a tackle. Will play a lot of defense . . . . Excellent tackler.

WILLIAM NEIL MARTIN: Sophomore, 19, 198, 5-9, Washington, N. C. Could see action as a placement kicking specialist.

L. B. CLAYTON, JR., Sophomore, 19, 217, 6-1, Angier, N. C. Has talent and potential to be a fine football player.



MITCHELL CANNON



WALTER BOSTIC



JAY ANDREWS

#### JOHN SCHWARZ: Sophomore, 19, 193, 6-2, High Point, N. C.

A good student and athlete. Quick and Agile . . . John is filling the hole left in the offensive front line by the graduation of tackle, Ted Day.

#### SAMMY VIVERETTE: Junior, 20, 210, 5-10, Enfield, N. C.

A Junior who saw some varsity action last year on the speciality teams.

#### BILL PRINCE: Sophomore, 19, 204, 5-8, Exmore, Va.

Alternate captain of the 1964 freshman team. Fullback and linebacker as freshman. Switched to tackle in spring drills . . . Bill is being counted on to play quite a bite in the '65 Pirate front wall.

#### BILL REAGAN: Sophomore, 19, 213, 6-2, High Point, N. C.

"Outstanding Player" in 1964 Boy's Home Bowl Game. One of the largest lineman on team. Bill is expected to be a starter defensively in 1965 . . . A hard worker with great potential.

#### DWIGHT CARTER: Sophomore, 19, 197, 5-8, Newport News, Virginia

Saw limited action as freshman due to shoulder injury. This injury has been corrected and this boy has potential to play . . . Quick and Strong.

#### **GUARDS**

#### MITCHELL CANNON: Senior, 21, 220, 6-1, Farmville, N. C.

Alternate captain. Known by his fellow teammates as "The Bull of the line." . . . . The Buc's starting defensive right guard is a terror on defense and is possibly one of the best interior linemen to ever attend East Carolina . . . All-American and professional caliber.

#### WALTER BOSTIC: Junior, 20, 198, 5-11, Warsaw, N. C.

Will still mann this offensive center spot in the Buc line . . . A real team man for the past two years. An excellent blocker . . . Agile and fine speed . . . Two-year letterman.

#### JAY ANDREWS: Senior, 21, 221, 6-0, Louisville, Ky.

Worked hard during winter drills and his work has shown results. A lineman who can play both offense and defense . . . but will be chiefly used as a defensive left guard . . . two-year letterman.

#### KEVIN MORAN: Sophomore, 18, 223, 6-0, Manchester, N. H.

A fine line prospect . . . . Captain of the '64 freshman team. Voted by his teammates as the Outstanding Frosh . . . He should start as guard for the '65 Bucs . . . Has talent to be one of the finest linemen in East Carolina football history.







HAROLD GLATTTLI



GEORGE RICHARDSON

#### CARL T. BROWN: Junior, 22, 204, 6-0, Lexington, S. C.

Was moved from center to defensive guard position during winter drills. Has adapted well at this position. Should be a top replacement.

#### DENNIS McCLENNY: Sophomore, 19, 200, 6-2, Goldsboro, N. C.

Missed spring drills and is behind those of his class. Expected to improve as season progresses.

#### STEVE HUDSON: Sophomore, 19, 195, 5-11, Hickory, N. C.

A fullback for the last year's freshman team. Moved to guard in spring drills. The transition apparently will take a year.

## CENTERS

#### JOHNNY CREW: Junior, 19, 192, 6-1, Morganton, N. C.

Will still mann the offensive center spot in the Buc line . . . A real team man all the way . . . Strong and very agile.

#### HAROLD GLAETTLI: Junior, 20, 197, 6-0, Catlett, Va.

The starting middle linebacker for the Pirates who consistently roams in the opponent's backfield. A sure tackler . . . High diagnostic sense in ability to figure out where the ball is going . . . All-State prospect . . . One year letterman .

#### AL GLASS: Sophomore, 19, 179, 6-1, Hopewell, Va.

One of the top students in the 1964 freshman team class. Played freshman football primarily as a member of the speciality teams.

#### JIMMY SHUFFLER: Sophomore, 20, 181, 5-11, New Bern, N. C.


Started for the freshman team of '64 . . . Plays the offensive center slot behind starter Johnny Crew.

# **TAILBACKS**

### GEORGE RICHARDSON: Senior, 21, 187, 5-10, Chevy Chase, Md.

Should do a fine job at the tailback spot vacated by All-American Cline last fall . . . A better than average blocker and a strong runner. This high stepping Pirate is capable of playing as an offensive fullback if needed . . . Played a large factor in the Tangerine Bowl victory in Orlando.







BILL BAILEY



NORMAN SWINDELL

#### NEAL HUGHES: Sophomore, 19, 165, 5-10, Asheboro, N. C.

Top offensive cog in the 1964 freshman team. Averaged 230 yards total offense per game for frosh . . . Was offensive terror during the Purple-Gold game which earned him the starting nod as one of Bill Cline's replacements. Runs a lot like the great Charlie "Choo-Choo" Justice.

#### JACK FOLEY: Junior, 21, 177, 6-2, Greenville, N. C.

Was hampered by injuries during most of last year but showed some improvement during winter drills . . . Could play some as a replacement.

#### **FULLBACKS**

#### DAVE ALEXANDER: Senior, 22, 194, 6-0, Washington, D. C.

The Pirate All-American candidate who is a runner par excellent. Was the Pirate leading rusher last year with a game average of 5.9 per carry. Was 1964's leading scorer with 96 points . . . Possible professional prospect. Two-year letterman.

#### BILL BAILEY: Junior, 22, 198, 6-1, Tarboro, N. C.

Returns this fall from a tour of duty with Uncle Sam and was welcomed back by Coach Stasavich with open arms . . . Great kicker who had a 39.2 average during the 1963 campaign . . . Great defense man and was a terrific line backer during his freshman year . . . One-year letterman.

#### JAMES COLLINS: Sophomore, 20, 190, 6-0, Durham, N. C.

Hard running fullback, with good potential. Injuries kept him out of a good part of spring drills.

#### JAMES SNYDER: Sophomore, 19, 183, 6-0, Franklin, N. J.

Considered by coaches as a good fullback prospect. Leading pass receiver for '64 frosh as a blocking back.

## **BLOCKING BACKS**

#### NORMAN SWINDELL: Senior, 21, 187, 5-9, New Bern, N. C.

The Pirates' 1965 captain . . . Two year letterman . . . Excellent field general and signal caller . . . Fine pass receiver and sometimes will throw the football . . . strong blocker.







ROBERT ELLIS



TERRY WILLS Trainer

IKEY BULLARD: Senior, 21, 178, 5-9, Lumberton, N. C.

Number two Buc Blocking back who turned in a commendable job during the Purple-Gold game, leading the Purple team to a decisive victory over the regulars. Showed great improvement during winter drills . . . One-year letterman.

JOE TESTO: Sophomore, 19, 185, 5-9, Winston-Salem, N. C.

Blocking back and defensive corner . . . . A fighter that could well see defensive action in 1965.

NELSON GRAVATT: Sophomore, 18, 188, 6-1, Burkeville, Va.

Saw action primarily on frosh special teams. A real hustler.

## WINGBACKS

ROBERT ELLIS: Junior, 20, 182, 5-11, Burlington, N. C.

At present time it seems that Robert has the starting offensive wingback post in his hip pocket . . . Made tremendous progress during winter drills . . Excellent runner and also good defensive man. Will play both ways.

THOMAS GRANT: Sophomore, 18, 175, 5-11, Augustus, Fla.

Starting wingback for frosh. Used primarily in defensive secondary in spring drills.

TODD HICKS: Sophomore, 19, 177, 5-10, Gastonia N. C.

A speedy back, starting in the defensive secondary . . . This boy warrants watching in the future Pirates' football parade of stars.

BOB KOEHLAR: Sophomore, 19, 146, 5-6, Kinston, N. C.

Top student on team with a 2.9 scholastic average (Possible 3.0) A kickoff and punt return specialist.

## SPECIALIST

FARIS ROBERT: Sophomore, 19, 163, 6-1, Falls Church, Va.

A kicking specialist. Should be able to help the Pirates in the placement department.

# WEST CHESTER STATE

**First Game** 

September 25

At Ficklen Memorial Stadium (16,000) Greenville, 8:00 EST

SERIES RECORD: W-2, L-1, T-0

West Chester State-West Chester, Pennsylvania. Enrollment-5,000.

Colors—Purple and Gold. Nickname—Rams. Athletic Director—Mr. Robert W. Reese.

**Conference**—Pennsylvania State College Athletic Conference, Middle Atlantic Conference.

Publicity Director-Stuart E. Schwartz

Head Coach-Dr. Jim Bonder. Assistants-John Furlow, Walter Buechele

System-Split-T, Captains-Appointed each game.

1965 Outlook—In analizing the Rams for the 1965 season, Bonder and his end coach John Furlow claimed four experienced ends, Dan Ferguson, Spring City, Pa., Bob Holt, Roslyn, Pa., Tony Aspite, Philadelphia, Pa., and Tom Ostroski, also from Philadelphia. The freshmen who will be a severe threat to the present ends are Mike Haines, West Chester Pa., Tom Smith, Norristown, Pa., Dan Hale, Drexel Hill, Pa., John Jorgensen, Havertown, Pa., and John Robinson, Chester, Pa. The Rams will be hurting at tackle as there is no man with experience in this berth. Bob Hyatt, from Havertown, Pa., who was an outstanding defensive guard in the past is intended for use by Jim Bonder at right tackle. Gene Radar, Glenn Riddle, Pa.. and John Lewis, Bristol, Pa., will help at left tackle wth additional aid coming from Phil Gerney, a converted guard from Phildelphia.

Bonder will count on one of his finest blockers, Steve Laughman from Hanover, Pa., to handle the left guard slot. Battling him for the starting job are Brian Mulhern, Chester Pa., and Jay Levine, Ridgefield, N. J., Cal Ritter from Harrisburg, is experienced at right guard where Coach Bonder will probably use him. Frank Meller, Plymouth Meeting, Pa.; Dennis McGlaughlin, York Pa., and Bob May, Wernersville, Pa., are also capable of Ritters job.

Returning Lettermen: 14—George Fleming, C; Dan Ferguson, E; Bob Holt, E; Tony Aspite, E; Bob Hayatt, RT; Gene Rader, LT; Phil Gerney, G; Steve Laughman, B; Brian Mulhern, B; Jay Levine, B; Cal Ritter, RG; Frank Meller, RG; and Bob May, RG.

Returning Newcomers—Mike Haines, E; Tom Smith, E; Dan Hale, E; John Jorgensen, E; and John Robinson, E.

1965 Schedule
---------------

# 1964 Record (6-2)

Sept.	18—Open	WC		OPPS
Sept.	25—East Carolina (A)	7	East Carolina College	33
Oct.	1—E. Stroudsburg (A)	0	E. Stroudsburg State	13
Oct.	8—Millersville (H)	33	Millerville State	6
Oct.	16—Bloomburg (A)	54	Bloomsburg State	0
Oct.	23—Villanova (A)	12	Ithaca College	6
Oct.	30-Kutztown (A)	20	Kutztown State	0
Nov.	5—Mansfield (H)	20	Mansfield State	20
Nov.	13—Cheyney (A)	54	Cheyney State	8

# FURMAN UNIVERSITY

Second Game

October 2

At Sirrine Stadium (12,000) Greenville, S. C., 2:00 EST SERIES RECORD: W-1, L-0, T-0

Furman University—Greenville, S. Carolina. Enrollment—1600.

**Colors**—Purple and White. **Nickname**—Paladins. **Athletic Director**— J. Lyles Alley.

Conference—Southern

Publicity Director-Chuck Cooper

**Head Coach**—Robert B. (Bob) King. **Assistants**—Fred Herron, Richie Gaskell, Billy Canty, Jack Powers.

System—Pro-type Offense. Captain—Billy Tucker, and Gray Greddie.

1965 Outlook—Coach Bob King feels that 1965 will be a good year for Furman primarily because of attitude and desire. King said he felt Spring Drills were one of the best he has had here and he feels the boys really want to play football. The Paladins will have an experienced first unit, however, lack of depth seems to be a problem. For this reason King has switched to a three-unit system for 1965 and plans to play he first unit both ways, with the second unit playing offense and the third unit playing defense. A total of 12 lettermen are lost from last year's squad, but a fine crop of sophomores from 1964's undefeated freshman team will be available and should provide some bright spots in King's plans. The strongest positions are at halfback and fullback. Five of the six halfbacks on the first three units are returning lettermen, and King has a couple of sophomores who just might crack the starting unit. At fullback, all three units have a letterman. Weakest position appears to be the center of the line where only one letterman is listed at center and two at guards. At center rising sophomores, Louis Steed and George Dupree, will be called on to help relieve letteman Dale Boyd. In all, ten sophomores are listed on the first three units. Says King, "the 1965 key will be the play of our sophomores and the over-all desire of the squad."

Returning Lettermen: 27—Left Ends: Tim Crawford and Dusty Chichester, Left Tackles: David Davidson and Richard Harper, Left Guard: Tommy Greene, Center: Dale Boyd, Right Guard: Danny Walton, Right Tackles: Gray Geddie and Jim, Williams, Right Ends: Walter Kimbell and Rich Bilstrap and Gordy Powers, Quarterbacks: Sammy Wyche and Bob Stillwell, Left Halfbacks: Jimmy Kerr and Greg Obenaur, Right Halfbacks: Larry McDonald, John Litchfield, and Lavern Barrs, Fullbacks: Billy Turner, Bob Buzzell and John Burrell, Punter: Larry Kapps.

Promising Newcomers: Left End: Bob Huckabee, Left Tackle: Al Geddie, Left Guard, Bob Sapp and Larry Black, Centers: Louis Steed and Geirge Dupree, Right Guards: Joe Puhl and Bill Glover, Right Tackle: Mike Mongelli, Quarterback: Owen Cardell, Left Halfback: John Talkington.

	1965 Schedule		1964 Record	
Sept.	18—Frederick College (N)	FC		OPPS
Sept.	25—Davidson College (D)	13	Miss College	10
Oct.	2—East Carolina College (D)	0	Clemson	28
Oct.	9—Wofford College (N)	14	Wofford	21
Oct.	16—Presbyterian College (D)	14	George Washington	34
Oct.	23—Newberry College (N)	28	Wm. & Mary Presbyerian	21
Oct.	30—Lehigh University (D)	0	Citadel	17
Nov.	6—George Washington (D)	0	Davidson	23
Nov.	13—Univ. of Richmond (N)	13	ECC	34
Nov.	20—The Citadel (D)	19	Richmond	18

# RICHMOND UNIVERSITY

Third Game October 9

At Richmond City Stadium (22,000) Richmond, Virginia, 8:15 EST SERIES RECORD: W-5, L-1, T-0

University of Richmond, -Richmond, Va. Enrollment-6,000

Colors—Red and Blue. Nickname—Spiders. Athletic Director—Malcolm U. Pitt

Conference—Southern

Publicity Director-Walt Drewry

Head Coach—Ed Merrick. Assistants—Dick Humbert, Jim Thomason

System—T with variations. Captains—not named.

1965 Outlook—The University of Richmond Spiders will have an experienced line returning and a green backfield. The Spiders lost only one letterman in their interior line and lost five seasoned halfbacks and both experienced quarterbacks. The starting quarterback has played only five minutes of College Football. Other principle loses include three ends, including All-Southern End, John Hilton. Despite losses, the Spiders looked very good in their spring game. Jan Linn looks impressive at quarterback, and his running ability should make their offenses more versatile.

Returning Lettermen: 19—Ends: Ed Kullaf, Bob Prince and Bob Ring, Tackles: Dick Hodsdon, Bernie Ortwein, Bob Andrews, and Bob Albright, Guards: Ray Tate, Larry Pew, W. D. Strickland, Bob Solomon and Ken Krimm, Centers: Sam Anderson, Terry Smith quarterbacks: none, halfbacks: Don Matthews, Ronnie Bruggs, Larry Zunich and Rick Payne, fullbacks Ron Gordon.

Promising Newcomers—Halfback, Jim McKenna, Tackle, Dave Harvey.

#### 1965 Schedule

Sept. 18-West Virginia (D) Sept. 25-Virginia (N) 2-Southern Miss. (N) Oct. 9—East Carolina (N) Oct. Oct. 16-Buffalo (D) Oct. 23-Boston College (D) 30—The Citadel (D) 6—V. M. I. (D) Oct. Nov. Nov. 13-Furman (N) 20-William and Mary (D) Nov.

RU		OPPS
10	West Virginia	20
20	V. M. I.	14
9	Southern Miss.	14
0	The Citadel	33
20 22 22	Davidson	7
22	East Carolina	20
22	Holy Cross	36
13	Buffalo	28
18	Furman	19
13	William and Mary	33

# LOUISVILLE UNIVERSITY

**Fourth Game** 

October 16

At Fairgrounds (23,000) Louisville, Kentucky, 8:00 EST

SERIES RECORD: 1965 First Game

University of Louisville—Louisville, Kentucky. Enrollment—7,696.

Colors—Cardinal Red and Black. Nickname—Cardinals. Athletic Director—Peck Hickman.

Conference-Missouri Valley

Publicity Director-Les Wilson

Head Coach-Frank Camp. Assistants-J. D. Dunn, Clark Week, Gil Sturtzel.

System-T. Captain-Doug Buffone.

1965 Outlook-It is safe to report that the University of Louisville football team will much be improved over the 1964 team that turned in a dismal 1-9 record. A hefty and spirited group of sophomores will be on hand to supplement 15 returning lettermen, thus giving the Redbirds more depth at each position, although in most instances the players will not be experienced. Benny Russell promises to be another of the Unitas-Giles-LaFrambeise style of quarterback and Louisville has never been "hurting at this position." In fact, Russell will probably enjoy better blocking and pass protection than any of the aforementioned trio so he should have a banner year. The finest linebacker in this section of the country will captain the Cardinals and lead the defense. He is Doug Buffone, a 6-2, 221 pound dandy from Sagamore, Pennsylvania. Also returning to help are tack. Tom Helzer (6-4, 245) and Bill Janiak (6-2, 235); guard Bill Lettie (6-1, 214) and Wayne Patrick (6-2, 225), both possessing plenty of power. Sophomore halfbacks standouts are John Kelter and Andy Williams, a real speedster. To sum it up, the Cardinals will have two good units this season, rather than the one they were forced to go with last year. This should help, even though they're likely to be out-manned in most games. But when you consider the fact that they lost five games by a touchdown or less last season and have that added depth, it points to an improved record.

Returning Lettermen: 17—Quarterback: Benny Russell, Halfbacks: Jerry Buffone, Mike Dennis, Bill McMahon, Al Mac Farlane and Tony Mahoney; Fullback: Ron Hall, Center: Doug Buffone, Guards: Bill Lettie and Dick Pinski, Tackles: Bill Janiak, Don Brinley and Tom Helzer, and Ends: Mickey Settle, Jim Wyatt, Dick Bearman and Tom Ballard.

**Promising Newcomers**—Ken Eggleston and John Waller, quarterbacks; Halfbacks, John Kelter, and Andy Williams; Fullbacks, Ed Harmon and Wayne Patrick; Centers, Dave Velesig and Gunars Janelsins; Guards, Dave Bernahl, John Neidert, and Dave Kreimer; tackles, Joe Smith, and Ends, Steve Hodge and Wayne Galloway.

	1965 Schedule		1964 Record	
Sept.	18—Western Michigan (N)	L		OPPS
Sept.	25—Southern Illinois (N)	7	W. Michigan	10
	2—North Texas (N)	6	Sou. Illinois	7
Oct.		0	North Texas	22
Oct.	9—Dayton (N)	21	Dayton	7
Oct.	16—East Carolina (N)	0	Tulsa	58
Oct.	23—Marshall (D)	15	Marshall Wichita	28 23
Oct. Nov.	30—Wichita (N) 6—Tulsa (D)	7	Kent State	14
Nov.	13—Drake (D)	0	Memphis State	34
Nov.	20—Kent State (N)	8	Drake	14

# THE CITADEL

Fifth Game October 23

# At Ficklen Memorial Stadium (16,000) Greenville, 8:00 EST SERIES RECORD: W-1, L-2, T-0

The Citadel-Charleston, S. C. Enrollment-2,000.

Colors—Blue and White. Nickname—Cadets or Bulldogs. Athletic Director—Edward L. Teague, Jr.

Conference—Southern

Publicity Director-Ron Wenzell

Head Coach—Edward L. Teague, Jr. Assistants—Pride Ratteree, Hank Witt, Jack Hall, Jerry Nettles, Chal Port.

System—Open End-T. Captain—John Reeves and Francis Grant, Co-captains

1965 Outlook—Eighteen returning lettermen are nucleus of team. Three starers from 1964 club return; end Mike Caldwell, guard Mel Phillips and halfback Vance Ceasar. Biggest losses are All-Southern Conference and Honorable Mention All-Amercans Joe Missar at guard and Mike Lane at fullback. Top preformers appear to be Caldwell, Ceasar, tackle John Reeves, fullback Paul Farren and halfback; Bill Taylor, halfback; Dennis Vincent, halfback; Croghie Andresen, Rick Clifford at halfback.

Returning Lettermen: 18—Mike Caldwell, end; Mike Turner, end; Charlie McDonald, end; Steve Clifford, end; John Reeves, tackle; Wilbur Fallaw, tackle; Mel Phillips, guard; Pat Green, center; Jete Rhodes, quarterback; Vance Ceasar, halfback; Bill Taylor, halfback; Dennis Vincent, halfback; Croghie Andresen, halfback; Francis Grant, halfback; Dick Hanes, halfback; Tom Moore, halfback; Paul Farren, fullback; and Jimmy Fayssoux, fullback.

Promising Newcomers-Mike Coburn, guard; Rick Clifford, halfback.

#### 1965 Schedule

18-U. of South Carolina (N) Sept. 25—George Washington (D) Sept. 2—Davidson (N) Oct. 9-West Virginia (N) Oct. Oct. 16-Arkansas State (N) 23-East Carolina (N) Oct. 30-Richmond (D) Oct. Nov. 6-William & Mary (D) 13-V. M. I. (D) Nov. 20-Furman (D)

	.,	
C		OPPS
0	Army	34
3	West Virgina	7
28	Davidson	0
0 3 28 33	Richmond	0
0	William & Mary	10
17	Furmon	0
10	East Carolina	19
14	South Carolina	17
17	V. M. I.	0
6	George Washington	35

# NORTHEAST LOUISIANA

Sixth Game October 30

At Brown Stadium (6,000) Monroe, Louisiana, 8:00 EST

SERIES RECORD: 1965 First Game

Northeast Louisiana State College—Monroe, Louisiana. Enrollment—4,229.

Colors—Maroon and Gold. Nickname—Indians. Athletic Director—Dixie White.

Conference—Gulf States Conference

Publicity Director-Bob Anderson

**Head Coach**—Dixie White. **Assistants**—Wallace Hargon, Ralph Lane, Leon Manley, George Luffey.

System—I. Captain—not yet elected.

1965 Outlook—Northeast lost all eight of its 1964 games and no spectacular improvement is forecast for 1965. The team will be a predominately sophomore club with a freshman at quarterback and lack of depth throughout. Last year's team was relatively tough on defense but lacked offensive punch. More of the same appears in prospect for 1965. Northeast is expected to have 20 of 26 lettermen back, plus one from the 1963 team.

Returning Lettermen: 21—Ends, Kenneth Holland, Don McCrary and Charles Rohner, all Sophomores. Tackles: Seniors Preston Hollier (All conference) and Alden Fontenot, Juniors Ronnie Sumter and Wayne Clement, Sophomore Charles Rogers, Guards: Junior James Kirkendall and Sophomores Joe Bondurant, Steve Hidalgo, Nic LaBarbera and Raymond Taylor. Center Wayne Armbrester, Sophomore. Quarterback Johnny Garrison, Senior, now at halfback. Halfbacks Senior Neal Gunn, Juniors Alton Thomas and Lynn Mitchell and Sophomore Thomas Eddleman. Fullbacks Junior David Elkin and Sophomore Bobby Scafidel.

Promising Newcomers-Redshirt Quarterback Melvin Shows.

#### 1965 Schedule

18-Southeast Missouri (N) Sept. Sept. 25-Delta State (N) 2-Northwestern La. (N) Oct. 9-Louisiana College (N) Oct. Oct. 16-McNeese (N) Oct. 23-Southeastern La. (N) 30-East Carolina (N) Oct. Nov. 6-U. of Southwestern La. (N) Nov. 13-Open

## 20—Louisiana Tech (N) 1964 Record

N.E. LA		OPPS
6	Delta State	7
6	Northwestern La.	27
17	Howard College	20
6	McNeese	21
10	Southeastern La.	20
6	Tampa	7
7	Southwestern La.	20
0	Louisiana Tech	23

# LENOIR RHYNE

Seventh Game

November 6

At Ficklen Memorial Stadium (16,000) Greenville, 2:00 EST SERIES RECORD: W-14, L-5, T-0

Lenoir Rhyne College, Hickory, N. C. Enrollment-1,200

Colors—Red and Black, Nickname—Bears, Athletic Director—Hanley Painter Conference—Carolinas Intercollegiate

Publicity Director-Rick Abercrombie

Head Coach—Hanley Painter Assistants—Norman Punch, Walt Cornwell System—Single wing. Captain—To be elected

1965 Outlook—Hanley Painter will have a young, but experienced team returning for the 1965 season, and the chances for improving last season's 3-6-1 finish. In all, the Bears will have 19 lettermen returning, with at least two experienced men returning to most positions. Among these returnees, Painter has only two returning Seniors. In the backfield, the Bears have a pair of returning fullbacks and tailbacks which make the single wing system go.

Returning Lettermen: 19—Herb Arteaga, end; David Elder, End; Bo Forehand, end; Neill McGeachy, end; Terry Shankle, end; Ed Joyner, tackle; Earl Lingafelt, tackle; Richard McGhee, guard; Jim Sigmon, guard; Ed Walke, guard; Henry Graham, center; Larry Helms, center; Charlie Heye, wingback; Jerry Rhodes, wingback; Eddie Grissom, blocking back; Wayne Bell, fullback; Eric Vivian, fullback; Mike Campbell, tailback and Sammy Holcombe, tailback.

Promising Newcomers—Martin McQueen, end; Steve Hinkle, end; Walter Stasavich, end; Ronald Rea, end; Robert Rollin, tackle; Tommy Teague, tackle; Al MacDonald, tackle; Greg Vaughn, guard; Jim Benfield, guard; Frank Moseley, guard; Hubert McGinnis, center; Lee Jones, center; Glenn Clontz, fullback; Jimmy Clark, tailback; Kelly Rudisill, wingback; Steve Sisk, fullback and Jack Huss, fullback.

#### 1965 Schedule

Sept. 18-Wofford (N) 25-Presbyterian (N) Sept. Oct. 2—Newberry (N) 9-Appalachian (N) Oct. 16-Frederick (N) Oct. 23-Western Carolina (N) Oct. 30-Carson-Newman (N) Oct. Nov. 6-East Carolina (D) 13-Elon (N) Nov. 25—Catawba (D) Nov.

LR		OPPS
0	Wofford	17
10	Presbyterian	21
7	Newberry	0
14	Appalachian	7
14	East Carolina	33
13	Western Carolina	14
6	Southwestern Louisiana	20
27	Frederick	3
7	Elon	7
19	Catawba	24

# GEORGE WASHINGTON

**Eighth Game** 

November 13

At Ficklen Memorial Stadium (16,000) Greenville, 2:00 EST SERIES RECORD: 1965 First Game

The George Washington University—Washington, D. C. Enrollment—10,626
Colors—Buff and Blue. Nickname—Colonials. Athletic Director—Robert K. Faris.

Conference—Southern

Publicity Director—Jack Zane

**Head Coach**—Jim Camp. **Assistnats**—Hayden Buckley, Ron Demelfi, Bob Frulla, Raymond Hanken, Joe Popp.

System-Wing T. Captain-Doug McNeil and Fred D'Orazio, Co-captains

1965 Outlook—Coach Jim Camp predicts the finest season in the last nine years for 1965 GWU Colonials. Contributing greatly to Camp's enthusiasm is the fact that nine members of the first defensive unit and seven of the offensive unit, that won four of the last five games in 1964 losing only to West Virginia (20-19) are returning. Another major factor is the experience gained by quarterback Garry Lyle. All-Southern. The 1965 GW squad is the largest numberically and physically that Camp has had at GW. Included is All-Conference, tackle Steve Lapko, Ends; Larry Dignetti Bruce Keith, Norman Neverson, Fred Yakin, Doug McNeil and Defensive Back Fred D'Orazio.

Returning Lettermen: 23—Quarterbacks: Garry Lyle, Steve Welpott; Tailbacks: Jody Glass, Mike Holloran; Wingbacks: Fred D'Orazio, Tom Metz, Clifford Reid; Fullback: Mark Gross, Don Lauer, Jon Raemore; Centers: Louis Astolfe, Joe Kun, Robert Paszek; Guards: Doug McNeil, Al Kwiecinski, Tom Reilly; Tackle: Steve Lapke, Ends: Larry Dignetti, Bruce Keith, Norman Neverson, Fred Yakin, Ray Spolar, John Stull.

**Promising Newcomers**—Fullback: Robert Shue; Guard: Richard Hester; Guard: James Swentek.

#### 1965 Schedule

Sept.	18—Temple (N)
Sept.	25—The Citadel (N)
Oct.	2-V. M. I. (N)
Oct.	9—Virginia Tech (D)
Oct.	15—Cinicinnati (N)
Oct.	23-William & Mary (D)
Oct.	29—Davidson (N)
Nov.	6—Furman (D)
Nov.	13—East Carolina (D)
Nov.	20-West Virginia (D)

	is a record	
G.W.		OPPS
7	Boston University	15
34	Furman	
0	Virginia Tech	33
0	Vanderbilt	14
21	William & Mary	17
17	Cincinnati	15
19	West Virgina	20
13 35	Villanova	6
35	The Citadel	6

# HOWARD COLLEGE

Ninth Game

November 20

At Howard Stadium (5,000) Birmingham, Alabama, 2:00 EST SERIES RECORD: W-0, L-1, T-0

Howard College-Birmingham, Alabama. Enrollment-2,415

Colors-Crimson and Blue. Nickname-Bulldogs. Athletic Director-James

E. Sharman.

Conference-none

Publicity Director-Bill Nunnelley

**Head Coach**—H. L. "Bubba" Scott. **Assistants**—Jimmy Wilson, Bill Hyde, Ed Donohoo

System-Slot-I Offense, Loose Six Defense Captain-Game captains

1965 Outlook—Everything depends on how well the young crew of quarter-backs come through. Passing whiz Lionel Smith, Freshman, goes into the Fall as number1, with Bob Masdon, Number 2 man. Smith's aerial game figures to keep foes loose for the power smashes of fullback Larry Lackey and halfback Tom Hamby. Defense will be stronger than in '64, with a wealth of small but aggresive linemen as nucleus. More emphasis on defense.

Returning Lettermen: 16—Ends Mike Bishop and Donnie Edwards; tackles Charles Boyd and Ron Mickwee; guards Bobby Austin and Terry Chaney; centers Buddy Cutcliffe and Jimmy Jackson; quarterback Bob Masdon; halfbacks Jeff Hopping, Jerry Garrison, J. C. Long and Charles Ramsey; fullbacks Larry Lackey and Tom Hamby; kicker Rex Keeling.

**Promising Newcomers**—Quarterbacks Lionel Smith and Jerry Colfin; LB Lloyd Heron; Guards Jim Hatfield and Gene Ernest; Tackles John Webb and Johnny Cotton.

#### 1965 Schedule

Sept.	18—Troy (Ala.) State (N)
Sept.	25—Jacksonville State (N)
Oct.	2—Louisiana College (D)
Oct.	9—Southeastern Louisiana (N)
Oct.	16—Delta State College (D)
Oct.	23—Southwestern Louisiana (D)
Oct.	30—Mississippi College (N)
Nov.	6—Carson-Newman College (N)
Nov.	13—Chattanooga (D)
Nov	20 Fast Carolina (D)

	1704 Kecolu	
H		OPPS
7	Pensacola NAS	7
33	Troy (Ala.) State	13
20	East Carolina College	31
6	McNeese State	7
20	Northeast State (La.)	17
26	Delta State College	8
24	Mississippi College	7
0	Carson-Newson College	3
13	Chattanooga	28

# FACTS ABOUT "EAST CAROLINA"

Location	Greenville, N. C. (20,144)
Enrollment	3 500 men—3 300 women
President	Dr. Leo W. Jenkins
Mr. W. W. Taylor, J. Fred F. Bahnson, Jr., Mrs. J. Russell Kirby	r. Robert B. Morgan, Chairman; Mr. Henry Beik, r., Mr. Henry Oglesby, Mr. James Whitfield, Mr. Mr. William A. Blount, Mr. Reginald F. McCoy, Mr. David J. Whichard, II, Mrs. Terry Sanford,
Century Club President	Dr. Ray Minges
Team's Nickname	Pirates or Buccaneers
Colors	Purple and Gold
Stadium	Ficklen Memorial (capicity 16,000)
	"The Marching Pirates" (130 pieces)
Dand Director Athletic Conference	Mr. Herbert Carter and Mr. George Knight "Southern"

# DIRECTORY OF THE DEPARTMENT INTERCOLLEGIATE ATHLETICS

Director of Athletics	Clarence Stasavich
Director of Athletic Promotion	Earl Aiken
Student Assistant to Mr. Aiken	Randy Ryan
Athletic Department Secretaries	d Blanche Watson

#### FOOTBALL COACHES

Head Coach	Clarence Stasavich	(1962)
Assistant Coach	Odell Welborn	(1960)
Assistant Coach	Bob Gantt	(1960)
Assistant Coach	Henry Vansant	(1962)
Assistant Coach	Harold Bullard	(1962)

#### STUDENT COACHES

Jerry Tolley and Johnny Canup

ream Physician—Dr. C. 1. Horis
Football Trainer Terry Wills
Assistant Trainers and Managers Wayne Corey Jerry Williamson
Telephone Athletic Dept. 758-3426 Ext. 316

COACHES OF O	THER SPORTS
Basketball	Wendell Carr
Baseball	Earl Smith
Track	Baxter Berryhill
Swimming	Dr. Ray Martinez
Wrestling	Bob Gantt
Tennis	Harold Bullard
Golf	Wendell Carr
Freshman Basketball	Harold Ellen

# ATHLETIC COMMITTEE

#### 1965 - 1966

Dr. Robert L. Holt, Chairman; Earl Aiken, Secretary; Dr. Leo W. Jenkins, Wendell L. Carr, Herbert L. Carter, Mr. F. D. Duncan, Dr. G. Fred Irons, Dr. Douglas Jones, Dr. Nephi M. Jorgensen, Mr. James B. Mallory, Dr. Thomas J. Martin, Dr. Clinton R. Prewett, Dr. John O. Reynolds, Dr. Frank W. Saunders, Earl Smith, Clarance Stasavich, Dr. H. Daniel Stillwell, Dr. James H. Tucker.

#### 1964 Box Scores

#### CATAWBA September 12, 1964, Game

ECC		CC
25	SCORE	0
14	first downs rushing	3
5	first downs passing	1
0	first downs by penalties	1
19	total first downs	5
53	number attempts rushing	36
339	yards gained rushing	63
45	vards lost rushing	. 50
294	net yards gained rushing	13
12	number passes attempted	13
7	number passes completed	4
96	net yards gained passing	28
390	total offense yardage	41
0	number passes had intercepted	2
2	number opponents passes intercepted	0
12	net yards interceptions returned	_ 0
6	number times punted	9
28.0	punting average, yards	33.3
5	number punts returned	0
50	net yards punts returned	. 0
1	number kickoffs returned	5
3	net yards kickoffs returned	. 51
11	number times penalized	0
110	total yards penalized	
8	number times fumbled	
2	number own fumbles lost	. 2
-	The state of the s	

#### Attendance 7,800

ECC

	3.							
ECC.	Alexander	(1	vd.	run)	PAT:	Collins	(kick)	

ECC:	Alexander	(47	yd.	run)	PAT:	Collins (kick	fails)	
FCC.	Bumgarner	14	vd.	pass	from	Richardson)	PAT:	(kic

ECC: Richardson (7 yd. run) PAT: (kick fails)

#### HOWARD September 27, 1964 Game

# SCORE first downs rushing first downs passing first downs passing first downs by penalities total first downs number attempts rushing yards gained rushing yards lost rushing net yards gained rushing number passes completed number passes completed net yards gained passing total offense yardage number passes had intercepted number opponents passes intercepted number opponents passes intercepted number was interceptions returned number surface punting average, yards number surface surface total yards penalized number times penalized number times fumbled number itimes fumbled SCORE 31 8 4 0 12 36 269 21 248 20 9 178 426 63 69 0 32.5 76

#### Attendance 13, 000

#### Scoring:

HOW:	Lackey	(6	yd.	run)	PAT:	Keeling	(kick)
HOW:	Wyatt	(1	yd.	run)	PAT:	(kick fo	ils)

ECC: Cline (10 yd. run) PAT: Bumgarner (kick)
ECC: Cline (1 yd. run) PAT: Bumgarner (kick fails)
ECC: Mills (24 yd. pass by Cline) PAT: Bumgarner (kick fails)
ECC: Mills (24 yd. pass by Cline) PAT: Bumgarner (kick fails)
HOW: Jackson (4 yd. pass from Wyatr) PAT: Keeling (kick)
ECC: Mills (8 yd. pass from Cline) PAT: (pass failed)
ECC: Alexander (93 yd. run) PAT: (kick fails)

#### WEST CHESTER September 19, 1964, Game

ECC		wc
33	SCORE	7
6	first down rushing	7
9	first downs passing	5
0	first downs by penalities	5 2
15	total first downs	
38	number attempts rushing	40
167	yards gained rushing	198
35	yards lost rushing	57
132	net yards gained rushing	141
27	number posses attempted	20
13	number of passes completed	
201	net yards gained passing	
333	total offense yardage	
2	number passes had intercepted	
1	number opponents passes intercepted	
5	net yards interceptions returned	
	number times punted	
23.0	punting average, yards	
6	number punts returned	
52	net yards punts returned	
2	number kickoffs returned	
89	net yards kickoffs returned	
2	number times penalized	
33	total yards penalized	
2	number times fumbled	
1	number own fumbles lost	2

#### Attendance 8,000

HOW.

WC:	Ferguson	44	yd. s	oass	from	Ebe	rly) F	AT:	Bu	rchill	(kick)
ECC:	Burgarner	(12	yd.	. pa	ss fro	om (	Cline	PA	T:	Bumg	garner

ECC: Alexander (25 yd. run) PAT: Richardson (Pass failed)

ECC: Mills (41 yd. pass from Cline) PAT: Bumgarner (kick)
ECC: Cline (3 yd. run) PAT: Bumgarner (kick failed)
ECC: Alexander (5 yd. run) PAT: Bumgarner (kick)

#### WOFFORD October 10, 1964 Game

ECC		WO
21	SCORE	0
6	first downs rushing	9
4	first downs passing	3 3 15
3	first downs by penalties	3
13	total first downs	15
32	number attempts rushing	52
166	yards gained rushing	163
	yards lost rushing	
	net yards gained rushing	
	number passes attempted	
	number passes completed	
93	net vards gained passing	45
223	total offense yardage	152
	number passes had intercepted	
	number oppenents passes intercepted	
	net yards interceptions returned	
	number times punted	
	punting average, yards	
	number punts returned	
	net yards punts returned	
- 1	number kickoffs returned	
0	net vards kickoffs returned	49
10	number times penalied	
103	total yard penalized	
7	number times fumbled	
3	number own fumbles lost	

#### Attendance 6,000

ECC:	Cline	(3	yd.	run)	PAT:	Bumgarner	(kick)	

ECC: Alexander (5 yd. run) PAT: Cline (run)
ECC: Swindell (4 yd. pass from Cline) PAT: Cline (run fails)

#### LENOIR RHYNE October 17, 1964 Game

ECC		LR
33	SCORE	14
13	first downs rushing	6
4	first downs passing	4
4 0	first downs by penalties	. 4
17	total first downs	12
37	number attempts rushing	
337	yards gained rushing	
30	yards lost rushing	16
307	net yards gained rushing	109
14	number passes attempted	
8	number passes completed	
136	net yard gained passing	
443	total offense yardage	
1	number passes had intercepted	
4	number opponents passes intercepted	1
26	net yords interceptions returned	. 0
4	number times punted	
36.2	punting average, yards	
3	number punts returned	
17	net yards punts returned	
3	number kickoffs returned	
54	net vards kickoffs returned	
7	number times penalized	
67	total yards penalized	
3	number times fumbled	
3	number own fumbles lost	

#### Attendance 7,000

#### Scoring:

LR:	Compbell	(6	yd.	run)	PAT:	Elder	(kick)	

#### ECC: Bumgarner (35 yd. pass from Cline) PAT: Kriz (kick)

# ECC: Cline (31 yd run) PAT: Kliz (kick) ECC: Alexander (17 yd. run) PAT: Cline (run fails) ECC: Cline (31 yd run) PAT: Kriz (kick fails)

#### RICHMOND II October 24, 1964 Game

ECC		RU
20	SCORE	22
7	first downs rushing	
4	first downs passing	3 0 9
0	first downs by penalties	0
11	total first downs	9
41	number attempts rushing	47
194	yards gained rushing	151
78	yards lost rushing	19
116	net yards gained rushing	132
19	number passes attempted	9
11	number passes completed	9
108	net yards gained passing	82
224	total offense yardage	214
0	number passes had intercepted	. 2
2	number opponents passes intercepted	. 0
36	net yards interceptions returned	0
5	number times punted	. 6
39.0	punting average yards	30.5
3	number punts returned	3
3	net yards punts returned	6
4	number kickoffs returned	5
41	net yards kickoffs returned	89
10	number times penalized	4
90	total yards penalized	28
4	number times fumbled	2
2	number own fumbles lost	1

#### Attendance 13,000

DICH-	Smith	13	seed.	france.	DAT.	Canonil	(Link)

ECC:	Alexander	(36 vd.	intercent	return)	PAT-	(kick	fails)

ECC: Alexander (34 yd. intercept return) PAT: (kick tails) RICH: Sofety (Cline tockled in end zone) RICH: Hilton (49 yd. pass from Smith) PAT: Stramik (kick) RICH: Staut (19 yd. run) PAT: (kick failed ECC: Alexander (1 yd. run) PAT: Cline (run) ECC: Alexander (34 yd. run) PAT: (run falied)

#### THE CITADEL October 31, 1964 Game

ECC		C
19	SCORE	10
9	first downs rushing	8
9	first downs passing	5
2	first downs by penalties	1
20	total first downs	
47	number attempts rushing	43
270	yards gained rushing	
32	yards lost rushing	37
238	net yards gained rushing	70
22	number passes attempted	
13	number passes completed	
125	net yards gained passing	
363	total offense yardage	200
0	number passes had intercepted	
0	number opponents passes intercepted	
0	net yards interceptions returned	
5	number times punted	6
39.4	punting average, yards	
4	number punts returned	5
4	net yards punts returned	49
2	number kickoffs returned	
33	net yords kickoffs returned	61
9	number times penalized	5
72	total yards penalized	51
5	number times fumbled	1
1	number own fumbles lost	0

#### Attendance 11,400

#### Scoring:

- ECC: Tolley (14 yd. pass from Cline) PAT: Kriz (kick)
  CIT: Parker (23 yd. pass for Breedlove) PAT: Green (kick)
  CIT: Green (15 yd. F.G.)
  ECC: Swindell 12 yd. pass from Cline) PAT: (kick fails)
  ECC: Ricardson (1 yd. run) PATh (kick fails)

#### FURMAN

### November 7, 1964 Game

ECC		FU
34	SCORE	13
11	first downs rushing	11
6	first downs passing	5
0	first downs by penalties	2
17	total first downs	18
37	number attempts rushing	61
223	yards gained rushing	175
20	yards lost rushing	63
203	net yards gained rushing	113
17	number passes attempted	20
11	number passes completed	9
179	net yards gained passing	82
382	total offense yardage	195
2	number passes had intercepted	
1	number opponents passes intercepted	. 2
0	net yards interceptions returned	43
4	number times punted	6
31.0	punting average, yards	
2	number punts returned	
34	net yards punts returned	. 31
4	number kickoffs returned	
77	net yards kickoffs returned	111
6	number times penalized	2
60	total yards penalized	20
1	number times fumbled	
0	number own fumbles lost	0

#### Attendance 5,000

#### Scoring:

- FU: Crawford (5 yd. pass from Wyche) PAT: Cordell (kick)
  ECC: Mills (74 yd. pass from Cline) PAT: Kriz (kick)
  ECC: Swindell (6 yd. pass from Cline) PAT: Kriz (kick)
  ECC: Alexander (3 yd run) PAT: Kriz (kick)
  ECC: Cline (8 yd. run) PAT: Kriz (kick)
  ECC: Alexander (30 yd. run) PAT: Kriz (kick fails)
  FU: Rhodes (18 yd. pass from Stillwell) PAT: Cordell (kick)

## PRESBYTERIAN

#### November 14, 1964 Game

ECC		PC
49	SCORE	7
14	first downs rushing	- 6 - 3 - 2
5	first downs possing	3
0	first downs by penalties	_ 2
19	total first downs	
46	number attempts rushing	37
218	yards gained rushing	85
12	vards lost rushing	12
206	net yards gained rushing	. 73
19	number passes attempted	
9	number passes completed	10
136	net yards gained passing	67
342	total offense yardage	140
0 3 48	number passes had intercepted	3
3	number opponents passes intercepted	0
48	net yards interceptions returned	0
2	number times punted	5
40.0	punting average, yards	33.0
4	number punts returned	
80	net yards punts returned	4
2	number kickoffs returned	
104	net yards kickoffs returned	
4	number times penalized	
65	total yards penalized	
1	number times fumbled	
1	number own fumbles lost	1

#### Attendance 14,000

#### Scoring

	-							
ECC:	Cline	(6	yd.	run)	PAT:	Tolley	(run)	

	MICAUTICE	112	yu. rum	L.C.	. 10	12 INICA
FCC.	Alexander	(8 vc	( run) P	AT.	Kriz	(kick)

	MICAGINGO	10 10		112 11.6		IN INICI	~/			
ECC:	Bumgarner	(33	vd.	pass	from	Cline)	PAT	(kick	fails)	

	Dun	igui	LIGIT	100	yu. p	U33 II	OIII V	unite/	LVI	INIC
PC:	Reed	(34	vd.	pass	from	Nix)	PAT	: Ree	d (pa	(ss)

ECC: Gloettli (46 yd. intercept return) PAT: Kriz (kick ECC: Alexander (1 yd. run) PAT: Kriz (kick)

## UNIV. OF MASSACHUSETTS

#### December 12, 1964 Game

ECC		UM
14	SCORE	13
9	first downs rushing	6
5	first downs passing	7
1	first downs by penalties	. 0
15	total first downs	13
43	number attempts rushing	36
186	yards gained rushing	164
26	yards lost rushing	29
160	net yards gained rushing	135
19	number passes attempted	15
10	number passes completed	9
192	net yards gained passing	152
378	total offense yardage	316
1	number pases had intercepted	2
2	number opponents passes intercepted	1
45	net yards interceptions returned	40
4	number times punted	- 5
44.0	punting overage, yards	32 8
3	number punts returned	32.0
46	net yords punts returned	6
3	number kickoffs returned	5
71	and the black of the state of t	44
7	net yards kickoffs returned	9
50	total yards penalized	76
3	number Nove 6-bled	10
3	number own fumbles lost	1
-	number own runnies lost	

Attendance 7,500

#### Scoring:

- UM: Palm (13 yd. pass from Whelchel) PAT: Whelchel (kick)
- UM: Palm (61 yd. pass from Whelchel) PAT: (kick fails)
- ECC: Richardson (3 yd. run) PAT: (pass fails)
- ECC: Cline (9 yd. run) PAT Crane (pass from Cline)

## "BABY BUC BRIEFS"

Coach Henry Vansant and his Baby Bucs had a fine winning season last fall posting a 3-2-0 record. At least a dozen of his boys will see action with the varsity this fall and will be counted upon to fill several of the gaps left by Pirate Veterans. Some of the men who will undoubtably see action are Tackle, Neel Hughes; Ends, Gregg Medinger and Paul Schnurı, Tackles, John Schwarz and David DeGrange; Guard, Kevin Moran; Blocking backs, Nelson Gravett and Joe Testo; Wingback, Tod Hicks and Fullback, Jim Snyder.

Davidson has been added to the '65 schedule replacing N. C. State. Only one home game is listed. That being Apprentice School in Greenville, Oct. 23.

The coaching staff indicated this summer that their recruiting program for the year has been highly satisfactory and quite a few football players have been awarded grants-in-aid to attend East Carolina.

	1964 RESULTS				1965 SCHEDULE	
Baby Bucs		Opp.	Sept.	25	Frederick Military Aca. (away)	2:00 P.M.
7	N. C. State	28	Oct.	2	Chowan College (away)	8:00 P.M.
27	Richmond	7	Oct.	16	Davidson College (away)	8:00 P.M.
20 19	Chowan Frederick Military	27	Oct.	23	Apprentice (Home	1:30 PM.
20	Apprentice School	14	Nov.	6	Richmond (away)	2:00 P.M.

# Ficklen Stadium's PEPSI-COLA Scoreboard

The big Pirate Scoreboard, which stands in the West end zone, is the gift of the John F. Minges family and the Pepsi-Cola Bottling Company of Greenville. The board, which was made from a specially designed pattern, is one of the largest of its kind in the South. It takes two men to run the board; one keeping play-by-play of the game and the other the official time.

## 1964 Statistics

#### INDIVIDUAL STATISTICS

Rushing	Car	Gn.	Loss	Net	Avg.
Alexander, fb Cline, tb Richardson, fb Mills, wb Ellis, wb Bass, tb Hoover, fb Foley, tb Swindell, bb Tolley, wb Stoy, fb	118 71 28 8 12 5 9	937 787 311 151 78 47 7 37 3 5	49 118 40 20 0 24 1 20 2 1	888 669 271 131 78 23 6 17 1 4	5.9 5.7 3.8 4.7 9.8 2.1 1.2 1.9 0.5 2.0 -1.0
Team Center Pass	3	0	55	-55	-18.3
ECC TOTALS	410	2363	331	2032	4.95
OPP. TOTALS	455	1455	334	1111	2.44

Passing	Att.	Cmp.	Int.	Pct.	Yds	Td
Cline, tb Alexander, fb Richardson, fb Bass, tb Swindell, bb		71 12 13 2	6 1 1 1 0	.559 .545 .464 .400 1.000	1122 143 136 15 -11	12 0 1 0 0
ECC TOTALS	183	99	9	.540	1405	13
OPP TOTALS	179	77	16	.430	907	9

Total Offense	Plys	Rush	Pass	Tot.	G Ave.	
Cline, tb	245	669	1122	1791	179.1	
Alexander, fb	173	888	143	1031	103.1	
Richardson, tb	. 99	271	136	407	40.7	
Mills, wb		131	0	131	13.1	
Ellis, wb		78	0	78	7.8	
Bass, fb		23	15	38	3.8	
Hoover, fb		6	0	6	.6	
Foley, tb	9	17	0	17	1.7	
Swindell, bb	3	1	-11	-10	-1.0	
Tolley, wb		4	0	4	.4	
Stay, fb		-1	0	-1	-0.1	
Team Center F		-55	0	-55	-5.5	
ECC TOTALS	593	2032	1405	3437	343.7	
OPP TOTALS	634	1111	907	2018	201.8	

OFF TOTALS 054				- 12
Punting	No.	Yds.	Blkd.	Ave.
Cline, tb	37	1280 72	0	34.6 36.0
ECC TOTALS	39	1352	0	34.7
OPP TOTALS	60	2101	0	35.1

Passing Receiving	Cgt.	Yds.	Ave. Cat	TD	Cv
Bumgarner, e	42	519	12.6	4	0
Mills, wb		319	21.3	4	0
Anderson, e		158	13.2	1	0
Swindell, bb	11	80	7.3	3	0
Cline, tb	6	72	12.0	0	0
McPhaul, e		67	16.8	0	0
Rudisill, wb	1	6	6.0	0	0
Ellis, wb	1	8	8.0	0	0
Bass, tb	2	112	56.0	0	0
Tolley, wb		13	13.0	1	0
Crane, e	1	9	9.0	0	1
Alexander, fb			37.0	0	0
Foley, tb			-1.0	0	0
Grimes, e			6.0	0	0
ECC TOTALS	99	1405	14.2	13	1
OPP TOTALS	77	907	11.8	9	1
			2		100

Kickoff Returns	No.	Yds.	Avg.	TD
Cline, tb	11	307	27.9	0
Rudisill, wb		54	27.0	0
Mills, wb		77	19.3	0
Alexander, fb		30	15.0	0
McPhaul, e		26	8.7	0
Gloettli, e		3	3.0	0
Tolley, wb	1	16	16.0	0
Richardson, fb		16	16.0	0
ECC TOTALS	25	529	21.1	0
OPP TOTALS	54	828	15.3	0

Punt Returns	No.	Yds.	Avg.	TD
Cline, tb	19	175	9.2	0
Rudisill, wb	5	34	6.8	0
Mills, wb		81	10.0	0
Tolley, wb		7	2.3	0
Canup, bb		9	9.0	0
Ellis, wb		29	14.5	0
ECC TOTALS	38	335	8.8	0
OPP TOTALS	19	183	101	172

Scoring	TD	Cor	14.	ATT	Co	nv.A	Ad	FG	Pts.
		t		k	c		k		
Alexander, fb	16	0	2	0	0	0	0	0	96
Cline, tb	9	1	5	0	0	2	0	0	58
Bumgarner, e .	4	0	0	8	0	0	5	0	29
Mills, wb	4	0	0	0	0	0	0	0	24
Richardson, fb .	3	1	0	0	0	0	0	0	12
Swindell, bb	3	0	0	0	0	0	0	0	18
Tolley, wb	1	0	1	0	0	1	0	0	8
Kriz, (Spec.)	0	0	0	18	0	0	13	0	13
Collins, t	0	0	0	4	0	0	1	0	1
Glaettli, e	1	0	0	0	.0	0	0	0	6
Anderson, e	1	0	0	0	0	0	0	0	6
Crane, e	0	0	0	0	1	0	0	0	2
ECC TOTALS	5 42	2	8	30	1	3	19	0	279
OPP TOTALS	5 15	1	0	13	1	0	10	1	99

# ALL-TIME OPPONENTS

Atlantic Christian 6 4 1 1 104 34 Appolachian 19 4 15 0 214 363 Appolachian 19 4 15 0 214 363 Appolachian 19 4 15 0 214 363 Albright 1 1 0 0 45 6 Belmont Abby 3 1 2 0 20 38 Bergen 1 1 0 0 13 7 Compbell 3 1 2 0 18 26 Catawba 12 8 3 1 2 0 18 26 Catawba 11 0 0 95 25 Chowan 1 1 0 0 0 46 0 Citadel 3 2 1 0 46 37 Clario State 1 0 1 0 6 13 Davidson 1 0 1 0 6 13 Davidson 1 0 1 0 7 19 Duke "B" Team 1 0 1 0 7 19 Duke "B" Team 1 0 1 0 1 3 19 East Tenneessee State 2 0 1 1 26 40 Eastern Kentucky 1 1 0 0 29 12 Edenton Flyers 1 1 0 0 29 12 Edenton Flyers 1 1 0 0 29 12 Edenton Flyers 1 1 0 0 12 0 Erskine 3 2 1 0 42 42 Guilford 1 4 9 4 1 212 131 Hampden-Sidney 2 0 2 0 33 58 Howard 1 0 0 19 6 Kutztown 1 1 0 0 14 13 Mississippi State 1 0 1 0 14 13 Mississippi State 1 0 1 0 0 14 6 Roberts 1 1 0 0 12 20 Massachusetts 1 1 0 0 14 13 Mississippi State 1 1 0 0 14 13 Mississippi State 1 1 0 0 12 29 Norfolk Naval Hospital 1 1 0 0 30 0 0 0 0 0 0 0 0 0 0 0 0 0 0	Opponent	Games	ECC	ECC L	Tied	ECC Pts.	Opp. Pts.
Appalachian	Atlantic Christian	6	4	- 1	1	104	34
Albright	Appalachian	19	4	15	0	214	363
Bergen	Albright	1	1		0		6
Bergen	Belmont Abby	3	1	2	0	20	38
Cardwba 12 8 3 1 20 18 26 Catawba 12 8 3 1 204 117 Cherry Point Marines 4 3 1 0 95 25 Chowan 1 1 1 0 0 46 37 Clario State 1 0 1 0 6 13 Davidson 1 0 1 0 7 19 Duke "B" Team 1 0 1 0 13 19 East Tenneessee State 2 0 1 1 26 Eastern Kentucky 1 1 0 0 29 12 Edenton Flyers 1 1 0 0 67 0 Elon 17 9 8 0 255 244 Emory & Henry 1 1 0 0 12 0 67 Elon 17 9 8 0 255 244 Emory & Henry 1 1 0 0 12 0 12 0 Erskine 3 2 1 0 35 24 Eurory & Henry 1 1 0 0 12 0 12 0 Erskine 3 2 1 0 35 28 Furman 2 1 0 42 42 Guilford 14 9 4 1 212 131 Hampden-Sidney 2 0 2 0 33 58 Howard 1 1 0 0 31 20 High Point 6 2 3 1 85 89 Hodian State 1 1 0 0 14 68 Kutztown 1 1 0 0 14 68 Lenoir Rhyne 20 5 15 0 252 413 Louisburg 4 3 1 0 65 20 Massachusetts 1 1 0 0 14 18 Norfolk Naval Hospital 1 1 0 0 12 92 Norfolk Naval Hospital 1 1 0 0 30 0 0 Norfolk Naval Hospital 1 1 0 0 12 92 Northeastern 1 1 0 0 1 0 31 93 Norfolk Naval Hospital 1 1 0 0 12 92 Northeastern 1 1 0 0 1 2 66 Presbyterian 11 6 5 0 181 31 Randolph Macon 1 1 1 0 0 31 0 36 68 Richmond 6 1 5 0 91 149 Stetson 4 1 2 0 2 92 37 Wake Forest Varsity 1 1 0 0 20 10 0 Wast Chester State 3 1 0 0 34 7 Wake Forest Freshman 2 0 2 0 0 0 40 Warst Chester State 3 1 0 0 34 7 Wake Forest Freshman 2 2 0 2 0 0 0 40 Wast Chester State 3 1 0 0 34 7 Wake Forest Freshman 2 2 0 2 0 0 0 40 Wash Chester State 3 1 0 0 34 7 Wake Forest Freshman 2 2 0 2 0 0 0 46 Wake Forest Varsity 1 1 0 0 0 34 7 Wake Forest Freshman 2 2 0 2 0 0 0 46 Wake Forest Varsity 1 1 0 0 0 34 7 Western Carolina 22 11 1 1 0 0 0 34 7 Wake Forest Varsity 1 1 0 0 0 34 7 Wastern Carolina 22 11 1 1 0 0 0 12 West Virginia Tech 1 1 0 0 0 34 7 Western Carolina 22 1 1 1 1 0 0 0 12 West Virginia Tech 1 1 0 0 0 14 Wingate 2 0 2 0 0 0 12	Bergen	1	1	0	0	13	7
Catavba	Compbell	3	1	2	0	18	26
Cherry Point Marines	Cotowbo	12	8	3	1	204	117
Chowan	Cherry Point Marines	4 .	3	1	0	95	25
Citade	Chowan	1	1	0	0	46	0
Clario State			2	1	0	46	37
Davidson			0	1	0	6	13
Duke "B" Team			0	1	0	7	19
East Tenneessee State 2 0 1 1 26 40 Eastern Kentucky 1 1 0 0 29 12 Edenton Flyers 1 1 0 0 0 67 0 Elon 17 9 8 0 255 244 Emory & Henry 1 1 0 0 12 0 Erskine 3 2 1 0 35 28 Furman 2 1 1 0 42 42 Guilford 14 9 4 1 212 131 Hampden-Sidney 2 0 2 0 33 58 Howard 1 1 0 0 31 20 High Point 6 2 3 1 85 89 Indiana State 1 1 0 0 14 6 Kutztown 1 1 0 0 19 6 Kutztown 1 1 0 0 14 6 Lenoir Rhyne 20 5 15 0 252 413 Louisburg 4 3 1 0 65 20 Massachusetts 1 1 0 0 14 13 Mississippi State 1 0 1 0 0 14 Morris Harvey 2 0 2 0 0 0 40 Naval Apprentice 11 10 1 0 331 82 Norfolk Naval Hospital 1 1 0 0 331 82 Norfolk Naval Station 5 3 2 0 47 50 Newberry 6 3 3 0 90 92 N. C. State Freshman 4 0 4 0 12 92 Northeastern 1 1 0 0 2 6 Cak Ridge 1 0 1 0 2 7 Cak Ridge 1 0 0 2 92 Northeastern 1 1 0 0 31 0 31 Cak Ridge 1 0 0 1 0 2 37 Cak Ridge 1 0 0 1 0 2 37 Cak Ridge 1 0 0 1 0 2 37 Cak Ridge 1 0 0 1 0 2 37 Cak Ridge 1 0 0 1 0 2 37 Cak Ridge 1 0 0 1 0 2 37 Cak Ridge 1 0 0 1 0 2 37 Cak Ridge 1 0 0 1 0 2 37 Cak Ridge 1 0 0 1 0 2 37 Cak Ridge 1 0 0 1 0 2 37 Cak Ridge 1 0 0 1 0 2 37 Cak Ridge 1 0 0 1 0 2 37 Cak Ridge 1 0 0 1 0 2 37 Cak Ridge 1 0 0 1 0 2 37 Cak Ridge 1 0 0 1 0 2 37 Cak Ridge 1 0 0 1 0 2 37 Cak Ridge 1 0 0 1 0 2 37 Cak Ridge 1 0 0 1 0 2 37 Cak Ridge 1 1 0 0 0 30 Cak Ridge 1 0 0 1 0 30 Cak Ridge 1 0 0 1 0 34 Cak Ridge 1 0 0 1 0 2 37 Cak Ridge 1 0 0 1 0 2 37 Cak Ridge 1 0 0 1 0 2 37 Cak Ridge 1 0 0 1 0 2 37 Cak Ridge 1 0 0 1 0 2 37 Cak Ridge 1 0 0 1 0 2 37 Cak Ridge 1 0 0 1 0 34 Cak Ridge 1 0 0 0 30 Cak Ridge 1 0 0 1 0 30 Cak Ridge 1 0 0 1 0 30 Cak Ridge 1 0	Duke "B" Team	1	0	1	0	13	19
Eastern Kentucky			0	1	1	26	40
Edenton Flyers	Fastern Kentucky	1	1	0	0	29	12
Elon	Edenton Flyers	1	1	0	0	67	0
Emory & Henry         1         1         0         0         12         0           Erskine         3         2         1         0         35         28           Furman         2         1         1         0         42         42           Guilford         14         9         4         1         212         131           Hampden-Sidney         2         0         2         0         33         58           Howard         1         1         0         0         31         20           High Point         6         2         3         1         85         89           Indiana State         1         1         0         0         14         6           Kutztown         1         1         0         0         14         13           Massissisppi         5tate         1         0	Flon	17	9				
Erskine	Emory & Henry	1	1				
Furman 2 1 1 0 42 42 Guilford 14 9 4 1 212 131 Hampden-Sidney 2 0 2 0 33 58 Howard 1 1 0 0 31 20 High Point 6 2 3 1 85 89 Indiana State 1 1 1 0 0 19 6 Kutztown 1 1 0 0 14 6 Lenoir Rhyne 20 5 15 0 252 413 Louisburg 4 3 1 0 65 20 Massachusetts 1 1 0 0 14 13 Mississippi State 1 0 1 0 0 14 13 Mississippi State 1 0 1 0 0 40 Morris Harvey 2 0 2 0 0 40 Naval Apprentice 11 10 1 0 331 82 Norfolk Naval Hospital 1 1 0 0 331 82 Norfolk Naval Station 5 3 2 0 47 50 Newberry 6 3 3 0 90 92 N. C. State Freshman 4 0 4 0 12 92 Northeastern 1 1 0 0 2 6 Presbyterian 1 1 6 5 0 181 131 Randolph Macon 1 1 0 0 31 0 2 6 Presbyterian 1 1 0 0 31 0 31 Randolph Macon 1 1 0 0 31 0 31 Randolph Macon 1 1 0 0 31 0 31 Randolph Macon 1 1 0 0 31 0 31 Virginia Tech 1 0 1 0 2 37 Wake Forest Freshman 2 0 2 0 2 0 0 46 Wake Forest Freshman 2 0 2 0 2 0 0 46 Wake Forest Freshman 2 0 2 0 2 92 West Chester State 3 1 2 0 37 Wake Forest Freshman 2 0 2 0 0 46 Wake Forest Varsity 1 1 0 0 340 325 William & Mary (Norfolk Div.) 6 3 2 1 59 Wilson Teachers 1 1 0 0 41 6 Wingate 2 0 2 0 0 12	Erskins	3		17.			
Guilford							
Hampden-Sidney	Cuilford	11					
Howard	Hamadan Cidnay	2					
High Point	Hampden-Sidney	1					
Indiana State							
Kutztown         1         1         0         0         14         6           Lenoir Rhyne         20         5         15         0         252         413           Louisburg         4         3         1         0         65         20           Mossachusetts         1         1         0         0         14         13           Mississippi State         1         0         1         0         40           Morris Harvey         2         0         2         0         0         40           Naval Apprentice         11         10         1         0         331         82           Norfolk Naval Hospital         1         1         0         0         30         0           Newberry         6         3         2         0         47         50           Newberry         6         3         3         0         90         92           N. C. State Freshman         4         0         4         0         12         92           Newberry         1         1         0         0         27         6           Oak Ridge         1         0 <td>high Point</td> <td>1</td> <td></td> <td></td> <td></td> <td></td> <td></td>	high Point	1					
Lenoir Rhyne							
Louisburg	Nutztown	20					
Massachusetts         1         1         0         0         14         13           Mississippi State         1         0         1         0         40           Morris Harvey         2         0         2         0         0         40           Naval Apprentice         11         10         1         0         331         82           Norfolk Naval Hospital         1         1         0         30         0           Norfolk Naval Station         5         3         2         0         47         50           Newberry         6         3         3         0         90         92           N. C. State Freshman         4         0         4         0         12         92           Northeastern         1         1         0         0         27         6           Oak Ridge         1         0         1         0         27         6           Oak Ridge         1         0         1         0         2         6           Presbyterian         11         6         5         0         181         131           Randolph Macon         1         1 </td <td>Lenoir Knyne</td> <td>20</td> <td></td> <td></td> <td></td> <td></td> <td></td>	Lenoir Knyne	20					
Mississippi State						17.7	
Morris Harvey         2         0         2         0         40           Naval Apprentice         11         10         1         0         331         82           Norfolk Naval Hospital         1         1         0         0         30         0           Norfolk Naval Station         5         3         2         0         47         50           Newberry         6         3         3         0         90         92           N. C. State Freshman         4         0         4         0         12         92           Northeastern         1         1         0         0         27         6           Oak Ridge         1         0         1         0         2         6           Presbyterian         11         6         5         0         181         131           Randolph Macon         1         1         0         36         6           Richmond         6         1         5         0         91         149           Stetson         4         2         0         2         92         39           Tampa         4         1         3	Massachusetts						
Naval Apprentice							
Norfolk Naval Hospital   1	Morris Harvey		-				
Norfolk Naval Station         5         3         2         0         47         50           Newberry         6         3         3         0         90         92           N. C. State Freshman         4         0         4         0         12         92           Northeastern         1         1         0         0         27         6           Oak Ridge         1         0         1         0         2         6           Presbyterian         11         6         5         0         181         131           Randolph Macon         1         1         0         0         36         6           Richmond         6         1         5         0         91         149           Stetson         4         2         0         2         92         39           Tampa         4         1         3         0         55         86           Tusculum         1         1         0         0         31         0           Virginia Tech         1         1         0         0         2         37           Wake Forest Freshman         2	Naval Apprentice						
Newberry         6         3         3         0         90         92           N. C. State Freshman         4         0         4         0         12         92           Northeastern         1         1         0         0         27         6           Oak Ridge         1         0         1         0         2         6           Presbyterian         11         6         5         0         181         131           Randolph Macon         1         1         0         0         36         6           Richmond         6         1         5         0         91         149           Stetson         4         2         0         2         92         39           Tampa         4         1         3         0         55         86           Tusculum         1         1         0         0         31         0           Virginia Tech         1         0         1         0         2         37           Wake Forest Freshman         2         0         2         0         0         46           Wake Forest Varsity         1 <t< td=""><td></td><td></td><td></td><td></td><td></td><td></td><td></td></t<>							
N. C. State Freshman	Norfolk Naval Station						
Northeastern         1         1         0         0         27         6           Oak Ridge         1         0         1         0         2         6           Presbyterian         11         6         5         0         181         131           Randolph Macon         1         1         0         36         6           Richmond         6         1         5         0         91         149           Stetson         4         2         0         2         92         39           Tampa         4         1         3         0         55         86           Tusculum         1         1         0         0         31         0           Virginia         Tech         1         0         1         0         2         37           Wake Forest Freshman         2         0         2         0         0         46           Wase Forest Varsity         1         1         0         0         20         10           West Chester State         3         1         2         0         37         22           West Virginia         Tech	Newberry				-	7.00	
Oak Ridge         1         0         1         0         2         6           Presbyterian         11         6         5         0         181         131           Randolph Macon         1         1         0         0         36         6           Richmond         6         1         5         0         91         149           Stetson         4         2         0         2         92         39           Tampa         4         1         3         0         55         86           Tusculum         1         1         0         0         31         0           Virginia Tech         1         0         1         0         2         37           Wake Forest Freshman         2         0         2         0         0         46           Wake Forest Varsity         1         1         0         0         20         10           West Chester State         3         1         2         0         37         22           West Virginia Tech         1         1         0         0         34         7           Western Carolina         22 <td></td> <td></td> <td>-</td> <td></td> <td></td> <td></td> <td></td>			-				
Presbyterian         11         6         5         0         181         131           Randolph Macon         1         1         0         0         36         6           Richmond         6         1         5         0         91         149           Stetson         4         2         0         2         92         39           Tampa         4         1         3         0         55         86           Tusculum         1         1         0         0         31         0           Virginia         Tech         1         0         1         0         2         37           Wake Forest Freshman         2         0         2         0         0         46           Wake Forest Varsity         1         1         0         0         20         10           West Chester State         3         1         2         0         37         22           West Virginia         Tech         1         1         0         0         34         7           Western Carolina         22         11         11         0         0         34         7 </td <td></td> <td></td> <td></td> <td>7.7</td> <td></td> <td></td> <td></td>				7.7			
Randolph Macon         1         1         0         0         36         6           Richmond         6         1         5         0         91         149           Stetson         4         2         0         2         92         39           Tampa         4         1         3         0         55         86           Tusculum         1         1         0         0         31         0           Virginia         Tech         1         0         1         0         2         37           Wake Forest Freshman         2         0         2         0         0         46           Wake Forest Varsity         1         1         0         0         20         10           West Chester State         3         1         2         0         37         22           West Virginia         Tech         1         1         0         0         34         7           Western Carolina         22         11         11         0         340         325           William & Mary (Norfolk Div.)         6         3         2         1         59         30 <td>Oak Ridge</td> <td></td> <td>-</td> <td></td> <td></td> <td></td> <td></td>	Oak Ridge		-				
Richmond       6       1       5       0       91       149         Stetson       4       2       0       2       92       39         Tampa       4       1       3       0       55       86         Tusculum       1       1       0       0       31       0         Virginia Tech       1       1       0       0       31       0         Wake Forest Freshman       2       0       2       0       0       46         Wake Forest Varsity       1       1       0       0       20       10         West Chester State       3       1       2       0       37       22         West Virginia Tech       1       1       0       0       34       7         Western Carolina       22       11       11       0       30       325         William & Mary (Norfolk Div.)       6       3       2       1       59       30         Wilson Teachers       1       1       0       0       41       6         Wingate       2       0       2       0       0       12	Presbyterian						
Stetson       4       2       0       2       92       39         Tampa       4       1       3       0       55       86         Tusculum       1       1       0       0       31       0         Virginia Tech       1       0       1       0       2       37         Wake Forest Freshman       2       0       2       0       46         Wake Forest Varsity       1       1       0       0       20       10         West Chester State       3       1       2       0       37       22         West Virginia Tech       1       1       0       0       34       7         Western Carolina       22       11       11       0       340       325         William & Mary (Norfolk Div.)       6       1       1       0       0       41       6         Wingate       2       0       2       0       0       12							
Tampa       4       1       3       0       55       86         Tusculum       1       1       0       0       31       0         Virginia Tech       1       0       1       0       2       37         Wake Forest Freshman       2       0       2       0       0       46         Wake Forest Varsity       1       1       0       0       20       10         West Chester State       3       1       2       0       37       22         West Virginia Tech       1       1       0       0       34       7         Western Carolina       22       11       11       0       340       325         William & Mary (Norfolk Div.)       6       3       2       1       59       30         Wilson Teachers       1       1       0       0       41       6         Wingate       2       0       2       0       0       12							
Tusculum     1     1     0     0     31     0       Virginia Tech     1     0     1     0     2     37       Wake Forest Freshman     2     0     2     0     46       Wake Forest Varsity     1     1     0     0     20     10       West Chester State     3     1     2     0     37     22       West Virginia Tech     1     1     0     0     34     7       Western Carolina     22     11     11     0     340     325       William & Mary (Norfolk Div.)     6     3     2     1     59     30       Wilson Teachers     1     1     0     0     41     6       Wingate     2     0     2     0     0     12	Stetson	4	_				
Virginia Tech       1       0       1       0       2       37         Wake Forest Freshman       2       0       2       0       0       46         Wake Forest Varsity       1       1       0       0       20       10         West Chester State       3       1       2       0       37       22         West Virginia Tech       1       1       0       0       34       7         Western Carolina       22       11       11       0       340       325         William & Mary (Norfolk Div.)       6       3       2       1       59       30         Wilson Teachers       1       1       0       0       41       6         Wingate       2       0       2       0       0       12	Tampa	4					
Wake Forest Freshman       2       0       2       0       0       46         Wake Forest Varsity       1       1       0       0       20       10         West Chester State       3       1       2       0       37       22         West Virginia Tech       1       1       0       0       34       7         Western Carolina       22       11       11       0       340       325         William & Mary (Norfolk Div.)       6       3       2       1       59       30         Wilson Teachers       1       1       0       0       41       6         Wingate       2       0       2       0       0       12							
Wake Forest Varsity       1       1       0       0       20       10         West Chester State       3       1       2       0       37       22         West Virginia Tech       1       1       0       0       34       7         Western Carolina       22       11       11       0       340       325         William & Mary (Norfolk Div.)       6       3       2       1       59       30         Wilson Teachers       1       1       0       0       41       6         Wingate       2       0       2       0       0       12	Virginia Tech	1					1000
West Chester State       3       1       2       0       37       22         West Virginia Tech       1       1       0       0       34       7         Western Carolina       22       11       11       0       340       325         William & Mary (Norfolk Div.)       6       3       2       1       59       30         Wilson Teachers       1       1       0       0       41       6         Wingate       2       0       2       0       0       12	Wake Forest Freshman	2	-			4.50	
West Virginia Tech       1       1       0       0       34       7         Western Carolina       22       11       11       0       340       325         William & Mary (Norfolk Div.)       6       3       2       1       59       30         Wilson Teachers       1       1       0       0       41       6         Wingate       2       0       2       0       0       12	Wake Forest Varsity	1					
West Virginia Tech       1       1       0       0       34       7         Western Carolina       22       11       11       0       340       325         William & Mary (Norfolk Div.)       6       3       2       1       59       30         Wilson Teachers       1       1       0       0       41       6         Wingate       2       0       2       0       0       12	West Chester State	3					
William & Mary (Norfolk Div.)       6       3       2       1       59       30         Wilson Teachers       1       1       0       0       41       6         Wingate       2       0       2       0       0       12	West Virginia Tech	1			-	-	
William & Mary (Norfolk Div.)       6       3       2       1       59       30         Wilson Teachers       1       1       0       0       41       6         Wingate       2       0       2       0       0       12							
Wingate 2 0 2 0 0 12							
Wingate 2 0 2 0 0 12			1	0	0	41	
		2	0	2	0		
	Wofford	5	3	1	1	129	56

# **Scores Of The Past**

ECC	1964 (9-1-0)	Орр.	ECC	1958 (6-4-0)	Орр.	ECC	1952 (6-3-2)	
25	Catawba	Орр.	12	Eman Mann	Opp.	ECC		Opp.
33				Emory Henry Presbyterian Catawba	0	7 37	Naval Air Sta.	13
31	Howard	20	6	Cotowho	24	6	Newport News App.	6
21	West Chester Howard Wofford Lenoir Rhyne Richmond The Citadel Furman Presbyterian Massochusetts	0	14	Catawba Elon Western Carolina Newberry Appalachian Lenoir Rhyne Randolph Macon Guilford	6	7	Lenoir Rhyne	7
33	Lenoir Rhyne	14	18	Western Carolina	7	25	Elon Western Carolina Guilford Appalachian Stetson University West Virginio Tech.	/
20	Richmond	22	6	Newberry	28	21	Western Carolina	7
19	The Citadel	10	0	Appalachian	15	41	Guilford	25
34	Furman	13	14	Lenoir Rhyne	59	22	Appalachian	19
49	Presbyterian	8	36	Randolph Macon	6	19	Stetson University	19
	Cangerine Bowl)	13	20	Guilford	0	34	West Virginia Tech	7
,,	ungerine bowi/					6	Lions Bowl Clario State	13
ECC	1963 (9-1-0)	Opp.	ECC	1957 (1-8-0	Opp.			
7	Richmond	Upp.	7	Richmond			1951 (4-6-0)	
20	Wake Forest	10	7	Davidson	10	ECC		
34	Wofford	7	14	Catawba	36	0		Opp.
	Wofford Presbyterian	7	12	Davidson Catawba Elon Western Carolina Newberry Appalachian Lenoir Rhyne Presbyterian	21	32	Mississippi South Newport News App. Norfolk Sta	40
6	Presbyterian Elon Western Carolina The Citadel Lenoir Rhyne University of Tampa ostern Bowl, Allentown, P Northeastern	0	7	Western Carolina	20	7	Newport News App.	6
50	Western Carolina	0	7	Newberry	20	20	Flon	0
20	The Citadel	6	6	Appalachian	7	20	Western Carolina	34
28	Lenoir Rhyne	0	7	Lenoir Rhyne	55	19	Guilford	14
14	University of Tampa	8	6	Presbyterian	0	14	Lenoir Rhyne	41
27	stern Bowl, Allentown, P	a.				20	Appalachian	24
2/	Northeastern	6		2054 (0 4 2)		45	Cherry Point Mar.	0
	Contract of the Contract of th		ECC	1956 (2-6-1)		7	Norfolk Sta. Elon Western Carolina Guilford Lenoir Rhyne Appolachian Cherry Point Mar. The Citadel	21
	1962 (5-4-0)				Opp.			
ECC		Opp.	2	Va. Polytech Ins	37			
26	Richmond	27	13	Stetson Catawba	7		1950 (7-3-0)	
15	Richmond Catawba Elon Western Carolina Newberry Appalachian Lenoir Rhyne Wofford Eastern Kentucky	14	10	Flon	21	ECC		Opp.
19	Elon	23	20	Western Carolina Morris Harvey Appalachian Lenoir Rhyne	10	21	Naval App. School	7
16	Western Carolina	20	0	Morris Harvey	28	27	Lenoir Rhyne	19
36	Newberry	8	19	Appalachian	22	16	Elon	26
6	Appaiachian	10	12	Lenoir Rhyne	57	36	Western Carolina	6
41	Wofford		7	Richmond	45	26	Guilford	7
29	Fostern Kentucky	12				20	Cherry Point Mar.	12
	Losielli Kelliacky					26	Appalachian	20
	30/3 (F 4 3)			1955 (4-5-0)		54	Naval App. School Lenoir Rhyne Elon Western Carolina Guilford Cherry Point Mar. Appolachian High Point Atlantic Christian	0
	1961 (5-4-1)	-	ECC		Opp.	54	Atlantic Christian	/
ECC	Indiana State Guilford Catawba Elon Western Carolina Newberry Appolachian Lengir, Rhyne	Opp.	6	Norfolk Navy Sta W. Chester St Lenoir Rhyne	0			
19	Indiana State	6	0	W. Chester St	9		1949 (4-5-1)	
17	Guilford	15	6	Lenoir Rhyne	7	ECC		200
22	Carawba	20	7				-	Opp.
6	Western Carolina	7	13 14	Elon	0	24	Cherry Point Mar. Lenoir Rhyne Hampden-Sidney	. 0
13	Newberry	7	20	Western Carolina	6	7	Lenoir Rhyne	21
14	Appalachian	16	13	Appelochies	34	7	Floo	20
16	Lenoir Rhyne Furman Wofford	19	14	Appalachian Tampa University	33	6	Western Carolina	10
8	Furman	29		rampa omireranty		26	Naval App.	21
20	Wofford	20				67	Edenton Flyers	0
				1954 (6-3-1)		18	Appalachian	35
	1960 (7-3-0)		ECC	1954 (6-3-1)	Onn	26	High Point	26
ECC		Opp.	21	Norfork Naval Sta	0	6	Hampden-Sidney Elon Western Carolina Naval App. Edenton Flyers Appolachian High Point Atlantic Christian	2
21	Newport News	6	4	West Chester St.	6			
7	Guilford	0	7	West Chester St	6			
28	Catawba	0	26	Catawba	7		1948 (0-9-0)	
14	Elon	8	20	Elon	6	ECC		Opp.
7	Western Carolina Newberry Appalachian	6	27			6	Cherry Point Mar Lenoir Rhyne	13
21	Newberry	0	6	East Tenneessee Tampa University Stetson University	6	6	Lenoir Rhyne	26
17	Appalachian	21	26	Tampa University	27	0	Elon	6
7	Lenoir Rhyne	27	20	Stetson University		0	Western Carolina	39
22	Presbyterian University of Richmond	7				13	Naval Apprentice	20
	Oniversity of Intermiona					0	Duke "B" Team	19
	/			1953 (8-2-0)		7	High Point	30
		-2.0	ECC	1953 (8-2-0)	Opp.	ó	Western Carolina Naval Apprentice Duke "B" Team Appalachian High Point Atlantic Christian	
	1959 (5-5-0)		40	Stetson University	6			
ECC		Opp.			0			
13	Preshyterion	18	41	Wilson Teach. Col				
13 45	Preshyterion	18	41	Wilson Teach. Col Lenoir Rhyne	0		1047 (2.4.0)	
13 45 22	Presbyterian	0	41 34 13	Wilson Teach. Col Lenoir Rhyne	0		1947 (2-4-0)	
13 45 22 34	Presbyterian Albright Guilford Catawba	18 0 0	41 34 13 45	Wilson Teach. Col Lenoir Rhyne	0 6 25	ECC		Орр.
13 45 22 34 14	Presbyterian Albright Guilford Catawba	18 0 0	41 34 13 45 26	Wilson Teach, Col. Lenoir Rhyne Catawba Elon Western Carolina	0 6 25 7	ECC 9	Lenoir Rhyne	27
13 45 22 34 14 7	Presbyterian Albright Guilford Catawba	18 0 0	41 34 13 45 26 40	Wilson Teach, Col. Lenoir Rhyne Catawba Elon Western Carolina Guildford Tamos University	0 6 25 7	ECC 9	Lenoir Rhyne	27
13 45 22 34 14 7 0	Presbyterian Albright Guilford Catawba	18 0 0	41 34 13 45 26 40 13	Wilson Teach, Col. Lenoir Rhyne Catawba Elon Western Carolina Guildford Tampa University Appalarhian	0 6 25 7 0 18	9 12 0	Lenoir Rhyne	27
13 45 22 34 14 7 0 21	Presbyterian Albright Guilford Catawba	18 0 0	41 34 13 45 26 40 13 40	Wilson Teach, Col. Lenoir Rhyne Catawba Elon Western Carolina Guildford Tampa University Appalachian ss Bowl	0 6 25 7 0 18	9 12 0 12	Lenoir Rhyne	
13 45 22 34 14 7 0	Presbyterian	18 0 0	41 34 13 45 26 40 13 40	Stetson University Wilson Teach. Col. Lenoir Rhyne Catawba Elon Western Carolina Guildford Tampa University Appalachian s Bowl Morris Harvey	0 6 25 7 0 18 7	9 12 0 12 12 12	Lenoir Rhyne Atlantic Christian Erskine Naval App. School N. C. State Fresh.	

1941 Through 1945—War Years Interrupted East Carolina Football

	1946 (4-3-1)			1938 (1-6-1)			1935 (3-3-0)	
ECC		Opp.	ECC		Opp.	ECC	.,,,,	Opp.
20	Presbyterian	0	0	Delevent Abban		0	Wingate	opp.
6	Atlantic Christian	6	0	Belmont Abbey		2	Oak Ridge	6
6	Elon		0	Campbell College	19	46	Chowan	
21	Erskine		4	Western Carolina		10	M/m & Admir	4
19	Naval App School	7	1	High Point			(Norfolk Division)	
26	Atlantic Christian	· · ·	/	Guilford		6	Appalachian	14
7	Western Carolina		0	Wm. & Mary	6	13	Louisburg	14
ó	Lenoir Rhyne			(Norfork Division)		13	Louisburg	
0	Lenoir Knyne		6	Appalachian	18		2004 (2 4 2)	
			6	U. S. Naval Base	31		1934 (1-4-1)	
						ECC		Opp.
	1941 (7-0-0)					0	Wingate Jr. Col	6
ECC		Opp.				6	Appalachian	27
31	Tusculum College	0		1937 (2-5-0)		6	Presbyterian	
39	Naval App. School		ECC		Opp.	6	Louisburg	
19	Western Carolina		0	Guilford		0	Wm. & Mary	0
30	Naval Hospital		o	Campbell	7		(Norfolk Division)	
14	Erskine		7	Belmont Abbey	10	0	Lenoir Rhyne	47
13	Bergen		6	Western Carolina				
13	Belmont Abbey						1933 (1-5-0)	
13	beimont Abbey	0	6	Wm. & Mary	18	ECC		Opp.
				(Norfolk Division)		0	N. C. State	18
			19	High Point	7	0	Wake Forest Fresh	26
	1940 (5-3-0)		27	Louisburg	13	Õ	Guilford College	
ECC		Opp.		Name of Street, or other party of the street, or other party or ot		Õ	Presbyterian	
14	V. ***					6	Compbell	
40	Kutztown					0	Applalachian	14
18	Presbyterian			1936 (2-2-0)			Applaidement	
19	Wm. & Mary	0	ECC		Opp.		1932 (0-4-0)	
14	(Norfork Division)		25					
	Western Carolina	25	25	Wm. & Mary		ECC	Presbyterion	Opp.
0	N. C. State Fresh			Guilford		0		
13	Guilford		0			0	Wake Forest Fresh	
0	High Point		6	Western Carolina		0	Guilford	
44	Naval App. School	7	19	Louisburg	0	0	N. C. State Fresh	28

# ALL-TIME SCORES vs. 1965 OPPONENTS

WEST CHESTER	LENOID DUVIE	
1954—(L) 4-6 1955—(L) 0-9 1964—(W) 33-7	1946—(L) 0- 6 1947—(L) 9-27 1948—(L) 6-26	
LOUISVILLE 1965—First Meeting	1949—(L) 20-21 1950—(W) 27-19 1951—(L) 14-41	
THE CITADEL  1951—(L) 7-21  1963—(W) 20-6  1964—(W) 19-10	1952—(L) 6- 7 1953—(W) 34- 0 1954—(W) 7- 6 1955—(L) 6- 7 1956—(L) 12-57 1957—(L) 7-55 1958—(L) 0-15 1959—(L) 21-22 1960—(L) 0-17	
FURMAN 1961—(L) 8-29 1964—(W) 34-13		
NORTHEAST LOUISIANA 1965—First Meeting	1961—(L) 16-19 1962—(L) 6- 7 1963—(W) 28- 0	
RICHMOND  1956—(L) 7-45  1957—(L) 7-40  1960—(W) 22- 7  1962—(L) 26-27  1963—(L) 7-10  1964—(L) 20-22	GEORGE WASHINGTON 1965—First Meeting HOWARD 1964—(W) 31-20	

## **East Carolina Records**

(since 1962 except when followed by \*)

Longest loss streok: 13 (1947-1948)\*
Longest win streok: 14 (1963-64) \*
Total wins, losses, ties: 115-120-9\*
Total points, opponents: 3,781; 3,374 \*
Biggest victory margin: 74-0 (Newport News Apprentice, 1759): 1759)\*

Biggest loss margin: 79-0 (Guilford, 1932) \*
Longest scoreless streak: 8 (1932-33) \*
Longest scoreless streak for opponents: 2 (seven times) INDIVIDUAL SEASON RECORDS

Most rushing and passing plays: Bill Cline, 216 (1964)
Most yards rushing and passing: Bill Cline, 1,574,
(1964) Most yards per game by rushing and passing: Bill Cline, 174.9 (1964)

Most yards per play (minimum 100): Bill Cline 7:3 (1964)

(1764) Most total plays: Bill Cline, 279 (1964) Most rushing plays: Tom Michel, 170 (1963) Most net yards gained rushing: Dave Alexander, 849 (1954)\*

(1954)\*
Most yerds per rushing play (minimum 100): Howard O'Kelly, 6.8 (1954)\*
Most passes attempts: Bill Cline, 111 (1964)
Most passes completed: Bill Cline 63, (1964)
Most touchdown passes: Dick Cherry (1953)\*
Most passes had intercepted: Bill Cline, 7 (1962)
Consecutive outputs:

attempts without interceptions: Bill Cline,

Consecutive att Fewest posses intercepted: (minimum 50): Bill Cline, 4 (1963)

Clavest percentage of passes intercepted: (minimum 50):
Bill Cline, 4.5% (1964)
Highest percentage of passes completed (minimum 50):
Bill Cline, 57% (1964)
Most yards gained passing: Ralph Zehring, 1,028
(1939):

t yards per attempt (minimun 50): Bill Cline 8.7 (1963) Most

Most yards per completion (minimum 50): Bill Cline 16.0 (1962) Most yards gained on passes caught: Dave Bumgarner, 478 (1964)

Most yards gained per pass caught (minimum 10): Dinky Mills, 21.1 (1964) ndown passes caught: Bobby Hodges, 10

(1953)\* Most interceptions: Bill Cline, 5 (1963) Most yards on interceptions returns: Harold Glaettli, 72 (1964)

Most yards on interceptions returns: Harold Glaettil, 72 (1964) interceptions return (minimum 2): Dave Alexander, 19 (1963) Most yards per junted: Bill Cline, 33 (1963) Most yards punted: Bill Cline, 1,732 (1963) Most yards punted: Bill Cline, 1,732 (1963) Most yards punted: Bill Cline, 1,732 (1964) Most punt return tellural tellural

Most passes caught: Dave Bumgarner, 37 (1964)

INDIVIDUAL SINGLE GAME RECORDS

Most rushing and passing plays: Bill Cline, 40 (Richmond, 1963)

Most yards rushing and passing: Bill Cline, 257 (West Chester, 1964)

Most wards rushing and passing: Bill Cline, 257 (West Chester, 1964)

Most taking plays: Bill Cline, 48 (Richmond, 1963)

Most total plays: Bill Cline, 48 (Richmond, 1963)

Dave Alexander (Presbyterian, 1964)

Most net yards gained rushing: Dave Alexander, 191

(Howard, 1964)\*

Most net yards per play rushing: Dave Alexander, 10.5 (Howard, 1964)
Most passes attempted: Roger Thrift, 38 (Elon, 1960)\*
Most passes completed: 10: 10, Dick Cherry (Lenoir Rhyne, 1953); Bill Cline, (The Citadel, 1964)\*

Most touchown posses: Dick Cherry, 4 Ovppaicchian, 1953)\*

Most posses had intercepted: Vince Elduke, 3 (Eastern Kentucky, 1962)

Highest percentage of completions (minimum 10): Bill Cline, 80% (Wolfford, 1962)

Most yards gained passing: Dick Cherry, 231 (Lenoir Rhyne, 1953)\*

Most yards per attempt (minimum 10): Bill Cline, 14.3

(Furman, 1964)

Most yards per completion (minimum 10): Bill Cline, 20.7 (Richmond, 1962)

Most posses caught: Dave Bumgarner, 6 (The Citadel, Presbyterion, 1964)

Most yards gained per pass caught (minimum 2): Dinky Mills, 32.7 (Furman, 1964)

Most touchdown passes caught: Johnny Anderson 2 (Wolfford, Newberry, 1962: Dinky Mills (Howard 1964)

Most yards gained on passes caught: Dave Bumgarner,

1964)
Most yords gained on passes caught: Dave Bumgarner,
107 (Presbyterian, 1964)
Most interceptions: Jerry Tolley, 3 (Presbyterian, 1963)
Most yords on pass interception returns: Harold Glaettli,
46 (Presbyterian, 1964)
Most yards per interception return: Frankle Galloway,
4, (Lenoir Rhyne, 1963)
Most punts: Bill Bailey, 9 (Lenoir Rhyne, 1962)
Most yards punting: Bill Bailey, 306 (Lenoir Rhyne,
1962)
Most yards per punt; Bill Bailey, 45 (Newhorzy, 1967)

1702/J Most yords per punt: Bill Boiley, 45.6 (Newberry, 1962) Most punt returns: Cline, 5 (West Chester, 1964) Most yords on punt returns: Dinky Mills, 47 (Presbyter-ion, 1964)

Most yards per punt return: Whitty Bass, 38 (Catawba, 1962)

1962)
Most kickoff returns: 3 Bill Cline (Western Carolino, 1964)
1962) John McPhaul, (Richmond, 1964)
Most yards on kickoff returns: Bill Cline, 104 (Presbyterian, 1964)
Most yards per kickoff return (minimum 2): Bill Cline, 52, (Presbyterian, 1964)
Most kick returns: Bill Cline, 6 (West Chester, 1964)
Most vards per kick return: (minimum 2): Jerry Tolley, 51, (Richmond, 1962)
Most yards in kick returns: Bill Cline, 102 (Presbyterian, 1964) Most yords 1964)

Most points scored: 18, Tom Michel (Wake Forest, 1963); Dave Alexander, (Richmond, Presbyterian, 1964)

Most touchdowns scored 3, Tom Michel (Wake Forest, 1963); Dave Alexander (Richmond, Presbyterian, 1964)

More PAT's scored: Peter Kriz, 5 (Presbyterian, 1964) Most PAT points scored: Peter Kriz, 5 (Presbyterian, 1964) Most field goals scored: (none kicked since 1962)

Longest non-scoring rushing play: Tom Michel, 54 (Wofford, 1962) Longest scoring rushing play: Dave Alexander, 93 (Howard, 1964)

(Howard, 1964)
Longest non-scoring pass play, Bill Cline to Whitty Bass,
45 (Richmond, 1964)
Longest scoring pass: Bill Cline to Larry Rudisill, 81
Northeastern, 1963)
Longest non-scoring punt return: Whitty Bass, 38
Catawba, 1962)

Longest scoring punt return: none since 1962

Longest kickoff return none since 1962 Longest kickoff return not resulting in score: Jerry Tolley, 92 (Western Corolina, 1963) Longest scoring kicking return: Jerry Tolley, 80 (Rich-mond, 1962)

Longest non-scoring interception runback: Dave Alexander, 38 (Tampa, 1963)

ander, 36 (Tampo, 1763)

Longest scoring interception runback: Harold Glaettli, 46 (Presbyterian, 1964)

Longest punt: Claude King, 88 (Appalachian, 1954)\*

Longest field goal: Henry Kwaitkowski, 36 (1960)\*

#### TEAM SEASON RECORDS

Most total yards per game: 343.6 (1964) Most total yards per play 5.8 (1964) Most yards for season: 3,092 (1964) Fewest yards per game by opponents 168.8 (1963) Fewest yards per play by opponents 2.9 (1963) Fewest yards by opponents for season: 1,688 (1963) Most rushing and passing plays: 591 (1963) Most first downs made: 149 (1964) Fewest first downs made by opponents: 114 (1963) Fewest penalties against: 40 (1962) Fewest yards lost by penalties: 442 (1962) Most penalties against: 76 (1963) Most yards lost by penalties against: 666 (1964) Most yards penalized per game: 74.0 (1964) Most penalties against opponents: 49 (1963) Most yards gained by opponents penalties: 456 (1963) Most opponents fumbles recovered: 13 (1963) Most own fumbles lost: 14 (1964) Most net rushing yards per game: 208.8 (1964) Most yards per pass attempt: 7.6 (1963) Most rushing yardage: 2,229 (1963) Most passing yardage: 1,213 (1964) Most yards per pass completion: 15.6 (1962) Most passes attempted: 163 (1964) Most passes completed: 89 (1964) Most passes completed per game: 9.9 (1964) Highest percentage of passes completed: 54.6% (1964) Most touchdown passes: 13 (1964) Most passes intercepted by: 17 (1963) Most yards returned on pass interceptions: 189 (1963) Most passes attempted by opponents: 212 (1963) Fewest pass yardage by opponents per game: 84 (1964) Fewest yards per opponents pass attempts: 4.3 (1963) Fewest pass completions by opponents: 68 (1962 & 64) Lowest percentage of completions by opponents: 41.5% (1964) Most punts: 56 (1963) Most yards per punt: 37 (1962) Most punts blocked by: 3 (1962; 1963) Most yards on punt returns: 318 (1962) Most punt returns: 36 (1963) Most yards per punt return: 11.7 (1962) Most kickoff returns: 26 (1962) Most yards on kickoff returns: 667 (1962) Most yards per kickoff returns: 28.8 (1963) Fewest yards per opponent punt return: 5.3 (1963) Fewest yards per opponent kickoff return: 11.6 (1963) Most points scored: 265 (1964)\* Fewest opponents points scored: 13 (1936)\* Most touchdowns: 40 (1964) \* Most PAT placements: 19 (1964) Most 2-point PAT's: 6 (1963) Most field goals: none since 1962

#### TEAM SINGLE GAME RECORDS

Most total yards: 503 (Guilford, 1953)\* Most yards per play: 8.5 (Lenoir Rhyne, 1964) Fewest opponents yards: 41 (Catawba, 1964) Fewest opponents yards per play: 1.17 (Catawba, 1964) Most rushing and passing plays: 71 (Wofford, 1962) Most first downs made: 20 (The Citadel, 1964) Fewest opponents first downs made: 4 (Presbyterian, Fewest penalties against: 1 (Western Carolina, 1962) Fewest yards lost by penalties: 15 (West Chester, 1954; Western Carolina, 1962)\* Most penalties against: 13 (Wofford, 1963) Most yards lost by penalties against: 117 (Wofford, 1963) Most penalties against opponents: 8 Elon, New 1962; Wake Forest, 1963; Wofford, 1964) Most yards gained on opponents penalties: 94 (Wofford 1964) Most opponents fumbles recovered: 5 Catawba, 1954)\*
Most own fumbles lost: 5 (Catawba, 1954)\*
Most own fumbles lost: 0 (three times)
Most rushing yardage: 438 (Stetson, 1954)\*
Most rushing yards per ploy: 8.34 (Lenoir Rhyne, 1964)
Most yards per possing attempt: 14.2 (Wolford, 1963)
Most yards possing: 199 (West Chester, 1964)
Most posses attempted: 27 (West Chester, 1964)
Most yards per poss completion: 25.1 (Northeastern, 1963) Most passes completed: 13 (West Chester, The Citadel, 1964) Highest percentage of passes completed: 77.8% (Wake Forest, 1963) Highest percentage of passes completed: 77.8% (Wake Forest, 1763)
Most touchdowns passes: 4 (Newberry, 1962)
Most touchdowns passes: 4 (Newberry, 1962)
Most passes intercepted by: 4 (five times)
Most yards returned on pass interceptions: 55 (North eastern, 1963)
Most passes ottempted by opponents: 40 (Tampa, 1963)
Fewest rushing yards by opponents: 13 (Catawba, 1964)
Fewest yards per rushing play: 0.36 (Catawba, 1964)
Fewest parsing yards by opponents: 16 (Eastern Everst passing yards by opponents: 16 (Eastern Everst passes completed by opponents: 23.1%
Fewest yards by opponents per pass attempt: 1.2 (Eastern Kentucky, 1962)
Fewest percentage of completion by opponents: 23.1%
Eastern Kentucky, 1962)
Most punts: 9 (Lenoir Rhyne, 1962)
Most yards per punt: 45.6 (Newberry, 1962)
Most yards per punt: 45.6 (Newberry, 1962)
Most yards nob blocked: records incomplete since 1963
Most yards no punt returns: 112 (Catawba, 1962)
Most yards no punt returns: 112 (Catawba, 1962)
Most yards no kickoff returns: 109 (Kichmond, 1964)
Fewest yards per opponent punt return (minimum 2): 5.25 (Northeastern, 1963) 1.0 (kichmond, 1964) Fewest yards per opponent kickoff return (minimum 2): 5.25 (Northeastern, 1963) Most softreise: 2 (West Chester, 1954)\* Most rushing plays: 53 (Catawba, 1964) Most passes had intercepted: 2 (Howard, Furman, 1964)

# 1964 FOOTBALL SUPERLATIVE AWARDS

E. E. Rawl Memorial Award	Jerry Tolley
Outstanding Player	David Alexander
Blocking Trophy	Colon Quinn
Most Valuable Player Award	Bill Cline
Outstanding Freshman	Kevin Moran
Lansche Award	Ted Day





E. C. U. LIBRARY



# For Reference

Not to be taken from this room

